



GS&P Fonds-Schwellenländer R EUR / LU0077884368 / 987063 / GS&P KAG

Last 09/20/20241	Region		Branch		Type of yield	Туре	
85.01 EUR	Emerging Markets		Mixed Sectors		paying dividend	Equity Fund	ı
■ GS&P Fonds-Schwellenländer ■ Benchmark: IX Aktien Emerging N	arkets Eint	Nym Nym	2023 2024	16% 14% 12% 10% 8% 6% 6% 4% 2% 0% -4% -6% -8% -10% -112% -114% -16% -18% -22% -24% -22% -24% -26%	Risk key figures SRI 1 Mountain-View Funds A A A A A Yearly Performan 2023 2022 2021 2020 2019	9	5 6 7 EDA ³ 83 +9.10% -16.29% +8.72% -10.19% +17.12%
Master data			Conditions		Other figures		
Fund type	Single	fund	Issue surcharge :	3.00%	Minimum investment		UNT 0
Category	Equity		Planned administr. fee	0.00%	Savings plan		
Sub category	Mixed Sectors		Deposit fees 0.05		UCITS / OGAW		Yes
Fund domicile	Luxembourg		Redemption charge 0.00%		Performance fee 0.		0.00%
Tranch volume	(09/20/2024) EUR 7.13 mill.		Ongoing charges -		Redeployment fee		0.00%
Total volume	(09/20/2024) EUR 8.16	mill.	Dividends		Investment compa	any	
Launch date	6/25/	1997	24.04.2020 0.20	EUR			GS&P KAG
KESt report funds	Yes		18.04.2019 0.80	EUR	7, Op Flohr, 6726, Grevenmacher		
Business year start				5 EUR	· ·		Luxembourg
Sustainability type				2 EUR	https://www.gsp-kag.com		
Fund manager	GS&P Kapitalanlagegesells	chaft S.A.	15.04.2016 3.64	4 EUR			
Performance	1M	6	M YTD 1Y	2	2Y 3Y	5Y	Since start
Performance	-1.77%	+3.44	% +6.34% +5.72%	+17.38	8% -3.90%	+2.56%	+274.74%
Performance p.a.	-		- +5.70%	+8.33	3% -1.32%	+0.51%	+5.17%
Sharpe ratio	-2.11	0.2	0.45 0.19	0.	.37 -0.33	-0.19	0.10
Volatility	10.60%	12.26	% 12.08% 11.75%	13.36	6% 14.58%	15.77%	17.99%
Worst month	-	-2.80	% -2.80% -2.80%	-9.18	8% -9.18%	-17.66%	-29.35%
Best month	-	2.62	% 3.86% 3.86%	10.37	7% 10.37%	11.32%	19.98%
Maximum loss	-5.31%	-9.52	% -9.52% -9.52%	-10.86	6% -29.88%	-31.04%	


Austria, Germany, Switzerland, Luxembourg, Czech Republic

¹ Important note on update status: The displayed date refers exclusively to the calculation of the NAV.
2 The Mountain-View Data Fund Rating calculates a computative ranking for funds using yield, volatility and trend data. For more information visit MVD Funds Rating
3 Displays the Ethical-Dynamical Ratio calculated according to standard criteria. The maximum value is 100. For more information visit EDA

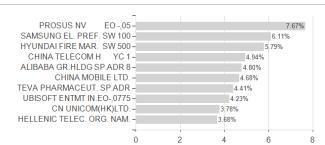




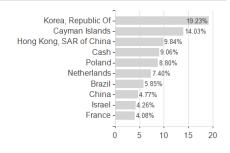
GS&P Fonds-Schwellenländer R EUR / LU0077884368 / 987063 / GS&P KAG



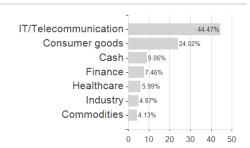
Largest positions



Branches Countries Currencies



20



100

