



InterBond A / AT0000859830 / 085983 / Sparkasse OÖ KAG

Last 09/20/2024 ¹	Region		Branch			Type of yield	Туре	
55.62 EUR	Worldwide		Bonds: Mixed			paying dividend	Fixed-Income Fund	
■ InterBolid A ■ Benchmark: IX Anleihen gen		\ /\	0.7	The way of the same of the sam	4% 3% 2% 1% 0% -1% -2% -3% -4% -5% -6% -7% -8% -10% -11% -12% -13% -14% -14% -15% -16%	Risk key figures SRI 1 Mountain-View Funds A A A A A Yearly Performar 2023 2022 2021 2020 2019	A	5 6 7 EDA ³ 75 +4.57% -11.82% -0.48% -2.02% +10.69%
Master data	2021 2022		Conditions	2024		Other figures		
	Cinal	o fund			3.50%	Minimum investment		UNT 0
Fund type Category	Single fund Bonds		Issue surcharge Planned administr. fee		0.00%	Savings plan		Yes
Sub category	Bonds: Mixed		Deposit fees		0.00% UCITS / OGAW		Yes	
Fund domicile	Austria		Redemption charge			Performance fee	0.00%	
Tranch volume	(09/20/2024) EUR 47.11 mill.		Ongoing charges		_	Redeployment fee		0.00%
Total volume	(09/20/2024) EUR 126.3	0 mill.	Dividends			Investment comp	any	
Launch date	2/	1/1989	01.12.2023	0.7	0 EUR		Spark	asse OÖ KAG
KESt report funds	Yes		01.12.2022 0.70		0 EUR	Landstraße 55, 4020, Lir		55, 4020, Linz
Business year start	01.10.		01.12.2021		0 EUR	Aust		Austria
Sustainability type			01.12.2020 0.90		0 EUR		https://w	/ww.s-fonds.at
Fund manager	Sparkasse Oberösterreich	h KAG	02.12.2019	0.9	0 EUR			
Performance	1M	6	M YTD	1Y		2Y 3Y	5Y	Since start
Performance	+1.13%	+3.56	+2.51%	+7.29%	+4.49	9% -6.71%	-6.96%	+99.26%
Performance p.a.	-			+7.27%	+2.2	2% -2.29%	-1.43%	+2.66%
Sharpe ratio	3.79	0.9	97 0.01	0.90	-0	.26 -1.14	-1.00	-0.17
Volatility	2.81%	3.85	3.84%	4.24%	4.8	3% 5.03%	4.90%	4.78%
Worst month	-	-1.41	% -1.41%	-1.41%	-4.20	0% -4.20%	-7.28%	-7.28%
Best month	-	1.38	3.39%	3.39%	3.3	9% 4.37%	4.37%	6.59%
Maximum loss	-0.55%	-1.96	-2.77%	-2.86%	-4.98	8% -14.96%	-18.60%	-

Austria, Switzerland, Czech Republic

¹ Important note on update status: The displayed date refers exclusively to the calculation of the NAV.
2 The Mountain-View Data Fund Rating calculates a computative ranking for funds using yield, volatility and trend data. For more information visit MVD Funds Rating
3 Displays the Ethical-Dynamical Ratio calculated according to standard criteria. The maximum value is 100. For more information visit EDA

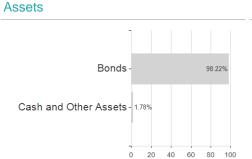




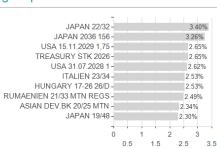
InterBond A / AT0000859830 / 085983 / Sparkasse OÖ KAG

Assessment Structure

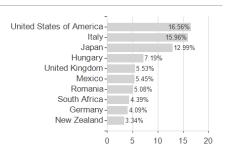
7.33033mont Ottubiate



Largest positions



Countries



Issuer Duration Currencies

