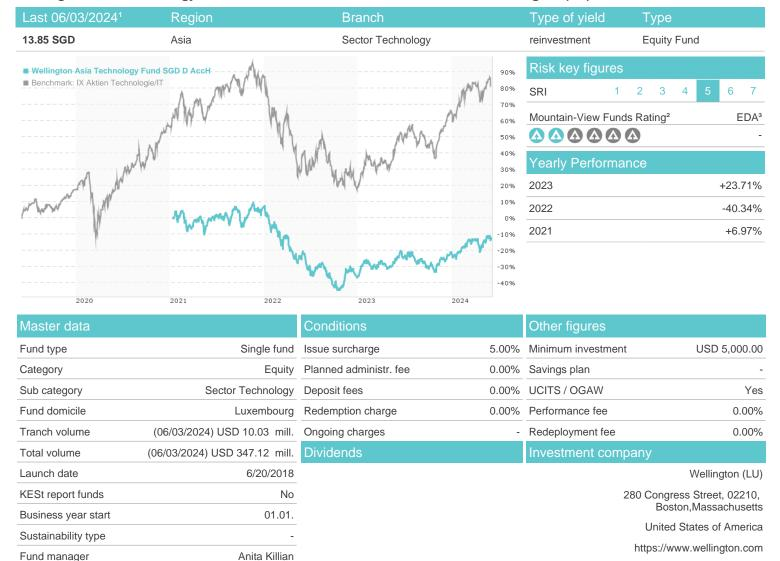




Wellington Asia Technology Fund SGD D AccH / LU1804833496 / A2JKE1 / Wellington (LU)



Performance	1M	6M	YTD	1Y	2Y	3Y	5Y	Since start
Performance	+2.09%	+17.15%	+10.75%	+14.45%	+12.12%	-11.90%	-	-12.56%
Performance p.a.	-	-	-	+14.49%	+5.88%	-4.13%	-	-3.88%
Sharpe ratio	1.55	2.03	1.39	0.62	0.10	-0.39	-	-0.38
Volatility	15.36%	16.62%	17.11%	17.30%	20.09%	20.46%	0.00%	20.35%
Worst month	-	-4.73%	-4.73%	-5.75%	-15.78%	-15.78%	0.00%	-15.78%
Best month	-	6.45%	6.45%	13.65%	17.80%	17.80%	0.00%	17.80%
Maximum loss	-3.07%	-9.34%	-9.34%	-16.81%	-29.25%	-49.32%	0.00%	_

Distribution permission

Austria, Germany, Switzerland

¹ Important note on update status: The displayed date refers exclusively to the calculation of the NAV.
2 The Mountain-View Data Fund Rating calculates a computative ranking for funds using yield, volatility and trend data. For more information visit MVD Funds Rating

³ Displays the Ethical-Dynamical Ratio calculated according to standard criteria. The maximum value is 100. For more information visit EDA

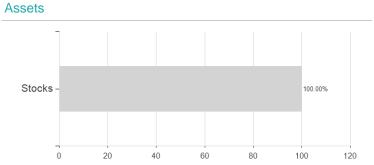




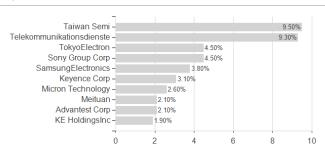
Wellington Asia Technology Fund SGD D AccH / LU1804833496 / A2JKE1 / Wellington (LU)

Assessment Structure





Largest positions



Countries Branches

