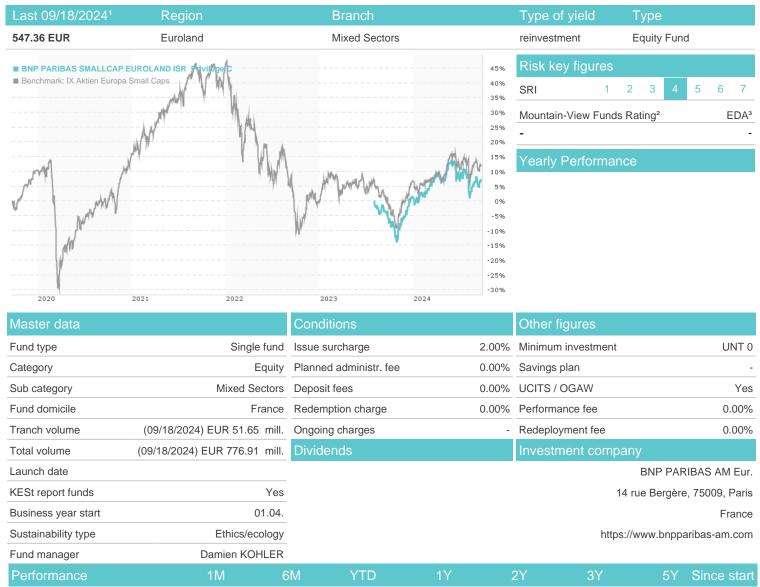




## BNP PARIBAS SMALLCAP EUROLAND ISR Privilege C / FR0013276334 / A2PQN0 / BNP PARIBAS AM Eur.



Performance	1M	6M	YTD	1Y	2Y	3Y	5Y :	Since start
Performance	+1.59%	+0.64%	+5.89%	+12.03%	-	-	-	+7.32%
Performance p.a.	-	-	-	+12.03%	-	-	-	+6.43%
Sharpe ratio	1.75	-0.17	0.40	0.68	-	-	-	0.24
Volatility	10.11%	13.12%	12.37%	12.72%	0.00%	0.00%	0.00%	12.44%

Worst month -5.28% -5.28% -6.73% -6.73% 0.00% 0.00% -6.73% Best month 5.47% 5.94% 8.92% 8.92% 0.00% 0.00% 8.92% Maximum loss -11.06% 0.00% 0.00% 0.00% -3.24% -11.06% -11.06%

## Distribution permission

Austria, Germany, Switzerland, Czech Republic

<sup>1</sup> Important note on update status: The displayed date refers exclusively to the calculation of the NAV.
2 The Mountain-View Data Fund Rating calculates a computative ranking for funds using yield, volatility and trend data. For more information visit MVD Funds Rating

<sup>3</sup> Displays the Ethical-Dynamical Ratio calculated according to standard criteria. The maximum value is 100. For more information visit EDA






## BNP PARIBAS SMALLCAP EUROLAND ISR Privilege C / FR0013276334 / A2PQN0 / BNP PARIBAS AM Eur.

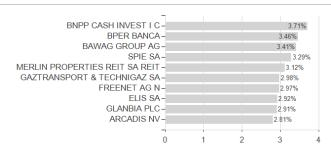
100



20



## Largest positions



Countries Branches

