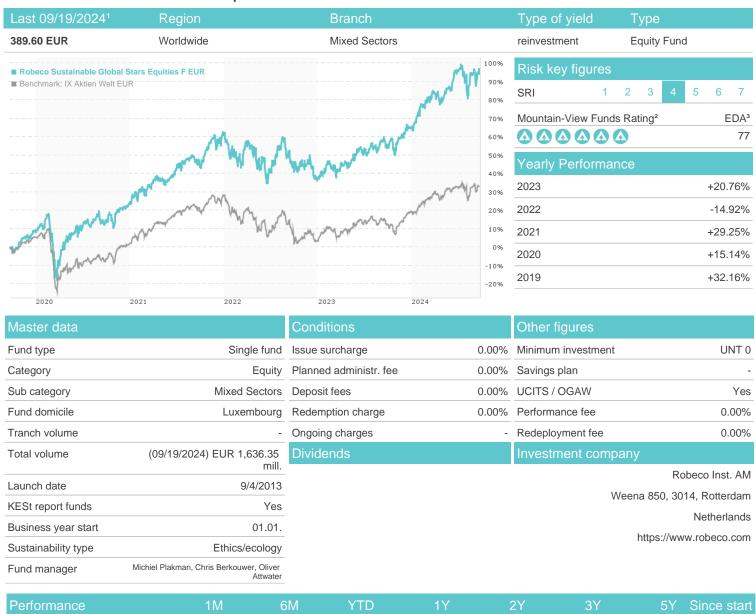




Robeco Sustainable Global Stars Equities F EUR / LU0940004913 / A2P70B / Robeco Inst. AM



Performance	1M	6M	YTD	1Y	2Y	3Y	5Y	Since start
Performance	+1.09%	+7.99%	+19.13%	+25.14%	+34.17%	+36.06%	+97.14%	+289.60%
Performance p.a.	-	-	-	+25.06%	+15.81%	+10.81%	+14.52%	+13.10%
Sharpe ratio	0.80	1.00	1.95	1.81	0.95	0.49	0.63	0.61
Volatility	12.74%	13.01%	12.45%	11.98%	12.97%	15.06%	17.50%	15.73%
Worst month	-	-2.47%	-2.47%	-2.47%	-8.66%	-8.66%	-10.26%	-10.26%
Best month	-	5.61%	5.61%	5.61%	5.61%	10.21%	12.73%	12.73%
Maximum loss	-4.58%	-9.21%	-9.21%	-9.21%	-9.21%	-16.92%	-30.61%	-

Distribution permission

Austria, Germany, Switzerland, Czech Republic

¹ Important note on update status: The displayed date refers exclusively to the calculation of the NAV.

¹ important note on update status: The displayed date refers exclusively to the calculation of the NAV.

2 The Mountain-View Data Fund Rating calculates a computative ranking for funds using yield, volatility and trend data. For more information visit MVD Funds Rating





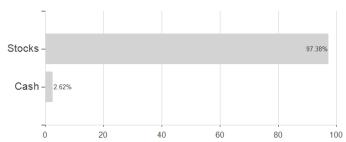
Robeco Sustainable Global Stars Equities F EUR / LU0940004913 / A2P70B / Robeco Inst. AM

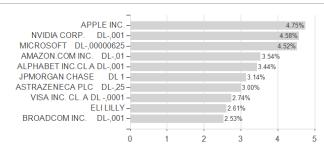
3 Displays the Ethical-Dynamical Ratio calculated according to standard criteria. The maximum value is 100. For more information visit EDA





Largest positions





Countries **Branches** Currencies

