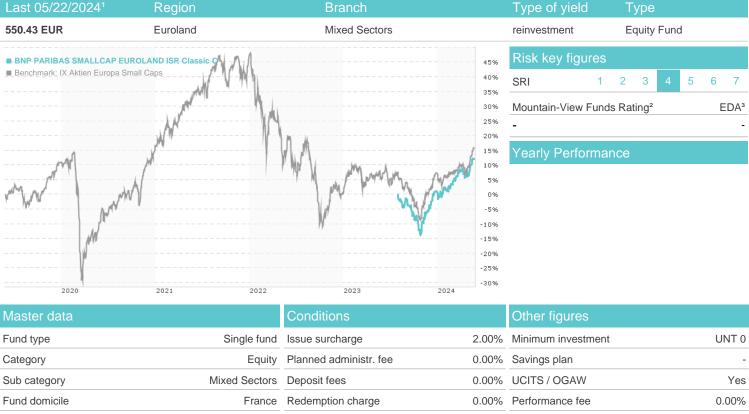


baha WebStation

BNP PARIBAS SMALLCAP EUROLAND ISR Classic C / FR0010128587 / A0LF4T / BNP PARIBAS AM Eur.



i unu uomicile	Trance		Redemption charge						0.0078
Tranch volume	(05/22/2024) EUR 68	1.47 mill.	Ongoing charges		-	Redeployment fee			0.00%
Total volume	(05/22/2024) EUR 79	2.98 mill.	Dividends			Investment company			
Launch date	11	1/10/2004						BNP PAR	RIBAS AM Eur.
KESt report funds		No					1	14 rue Bergère	e, 75009, Paris
Business year start		01.04.							France
Sustainability type	Ethic	s/ecology					http	s://www.bnppa	aribas-am.com
Fund manager	Damien KOHLER								
Performance	1M	61	M YTD	1Y	2	2Y	3Y	5Y	Since start
Performance	+5.32%	+19.099	% +11.10%	-		-	-	-	+12.27%
Performance p.a.	-			-		-	-	-	-
Sharpe ratio	10.24	3.9	9 2.84	-		-	-	-	1.03
Volatility	8.21%	9.649	% 9.67%	0.00%	0.0)%	0.00%	0.00%	11.28%
Worst month	-	-2.009	% -2.00%	-6.78%	0.0)%	0.00%	0.00%	-6.78%
Best month	-	8.859	% 5.87%	8.85%	0.0)%	0.00%	0.00%	8.85%
Maximum loss	-1.13%	-3.029	% -3.02%	0.00%	0.0)%	0.00%	0.00%	-

Austria, Germany, Switzerland

1 Important note on update status: The displayed date refers exclusively to the calculation of the NAV. 2 The Mountain-View Data Fund Rating calculates a computative ranking for funds using yield, volatility and trend data. For more information visit <u>MVD Funds Rating</u>

3 Displays the Ethical-Dynamical Ratio calculated according to standard criteria. The maximum value is 100. For more information visit EDA

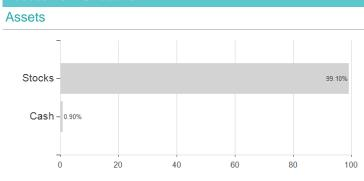
DISCLAIMER: The information on this page are for informational purposes only and should neither an offer to sell nor a solicitation for the purchase of the security or recommendation in favor of the security to be understood, baha GmbH assumes no liability despite thorough searches for the accuracy of the data. Funds data from: www.mountain-view.com. Fact Sheet created by: www.baha.com Created: 05/25/202-

baha WebStation

www.baha.com

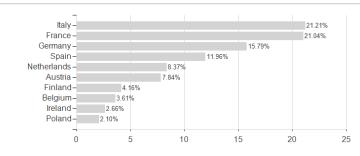
BNP PARIBAS SMALLCAP EUROLAND ISR Classic C / FR0010128587 / A0LF4T / BNP PARIBAS AM Eur.

Assessment Structure



SPIE SA-3.42% BAWAG GROUP AG -3.17% ELIS SA-3.11% SOPRA STERIA GROUP SA-2.90% AALBERTS NV -FREENET AG N -2.88% 2.85% INDRA SISTEMAS SA-2.82% GLANBIA PLC 2.66% WIENERBERGER AG 2.63% MERLIN PROPERTIES REIT SA REIT 2.58% 1.5 2 2.5 0 0.5 3 3.5 1

Countries



Branches

Largest positions

