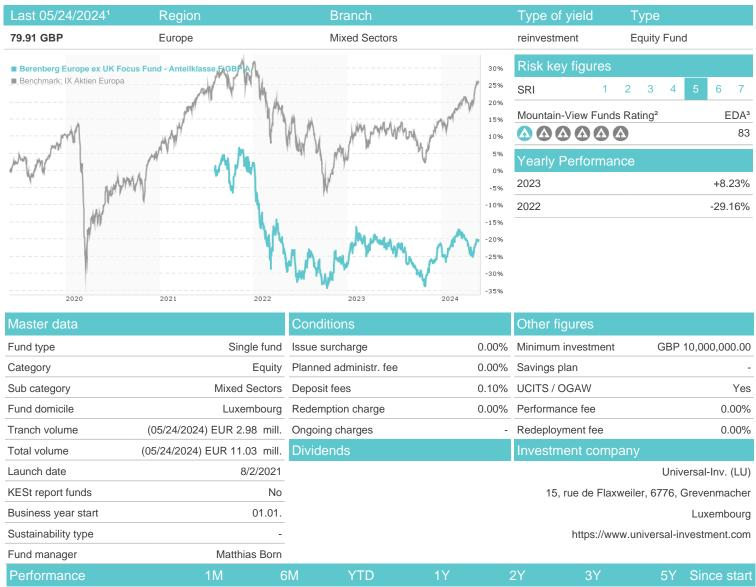




## Berenberg Europe ex UK Focus Fund - Anteilklasse F GBP A / LU2346245801 / A3CQSV / Universal-Inv. (LU)



Performance	1M	6M	YTD	1Y	2Y	3Y	5Y	Since start
Performance	+3.66%	+8.18%	+1.76%	+2.84%	+9.41%	-	-	-20.09%
Performance p.a.	-	-	-	+2.84%	+4.59%	-	-	-7.67%
Sharpe ratio	3.23	0.94	0.05	-0.06	0.04	-	-	-0.55
Volatility	15.78%	14.17%	14.50%	15.40%	18.68%	0.00%	0.00%	20.96%
Worst month	-	-6.58%	-6.58%	-6.58%	-9.31%	-16.49%	0.00%	-16.49%
Best month	-	9.68%	6.61%	9.68%	10.09%	10.09%	0.00%	10.09%
Maximum loss	-2.65%	-9.55%	-9.55%	-17.10%	-20.70%	0.00%	0.00%	-

Germany

<sup>1</sup> Important note on update status: The displayed date refers exclusively to the calculation of the NAV.
2 The Mountain-View Data Fund Rating calculates a computative ranking for funds using yield, volatility and trend data. For more information visit MVD Funds Rating

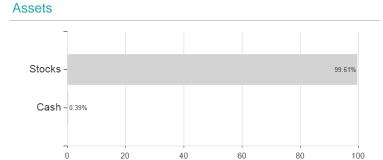
<sup>3</sup> Displays the Ethical-Dynamical Ratio calculated according to standard criteria. The maximum value is 100. For more information visit EDA






## Berenberg Europe ex UK Focus Fund - Anteilklasse F GBP A / LU2346245801 / A3CQSV / Universal-Inv. (LU)





## Largest positions



Countries Branches Currencies

