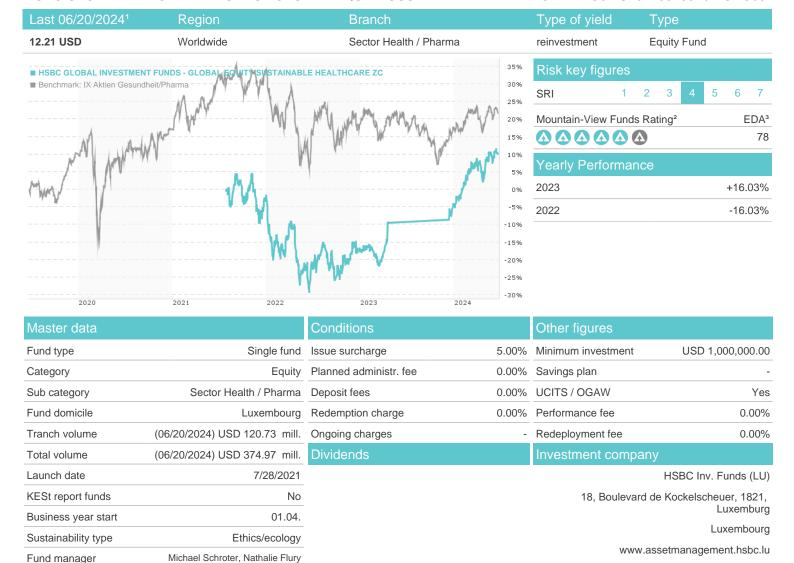




HSBC GLOBAL INVESTMENT FUNDS - GLOBAL EQUITY SUSTAINABLE HEALTHCARE ZC / LU2324357552 / HSBC60



Performance	1M	6M	YTD	1Y	2Y	3Y	5Y	Since start
Performance	-0.01%	+18.98%	+15.38%	-	+48.16%	-	-	+10.28%
Performance p.a.	-	-	-	-	+21.72%	-	-	+3.44%
Sharpe ratio	-0.40	2.88	2.47	-	1.26	-	-	-0.02
Volatility	9.54%	13.20%	13.07%	9.03%	14.32%	0.00%	0.00%	17.56%
Worst month	-	-3.12%	-3.12%	-3.12%	-5.85%	-14.78%	0.00%	-14.78%
Best month	-	5.50%	5.50%	5.00%	10.45%	10.45%	0.00%	10.45%
Maximum loss	-2.72%	-6.01%	-6.01%	-6.01%	-12.83%	0.00%	0.00%	_

Distribution permission

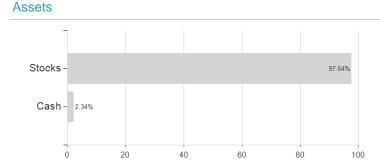
Austria, Germany, Switzerland, Luxembourg

¹ Important note on update status: The displayed date refers exclusively to the calculation of the NAV.
2 The Mountain-View Data Fund Rating calculates a computative ranking for funds using yield, volatility and trend data. For more information visit MVD Funds Rating

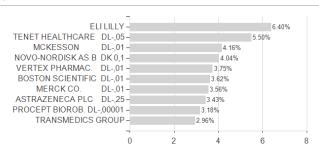
³ Displays the Ethical-Dynamical Ratio calculated according to standard criteria. The maximum value is 100. For more information visit EDA



HSBC GLOBAL INVESTMENT FUNDS - GLOBAL EQUITY SUSTAINABLE HEALTHCARE ZC / LU2324357552 / HSBC60



Largest positions



Currencies Countries **Branches**



