



Nordea 1 - US High Yield Bond Fund - BI - FUR / LU0772964846 / A2 IDU3 / Nordea Inv. Funds

Last 05/31/20241	Country	Branch			Type of yield	Type	
22.69 EUR	United States of America	Corporate Bo	Corporate Bonds		reinvestment	Fixed-Income Fund	
■ Nordea 1 - US High Yield B			N	22%	Risk key figures		
■ Benchmark: IX Anleihen Hig	gh Yields	/M	The state of the s	18%	SRI 1	2 3 4	5 6 7
	MYL	A. / Th	M	14%	Mountain-View Fund	s Rating²	EDA ³
	Mary Co.	All Jashasa	γ	10%		Δ	72
Manufacture 1	- Marting			8% 6%	Yearly Performa	nce	
Mary Mary	Mary No.			4%	2023		+7.76%
les les	Y		Sprank	-2%	2022		-5.41%
		W Ammon	mm	-4% -6%	2021		+12.29%
		N M A		-8% -10%	2020		-3.12%
		h _w y		-12% -14%	2019		+16.58%
2020	2021 2022	2023	2024	-16%			
Master data		Conditions			Other figures		
und type	Single fun	d Issue surcharge		0.00%	Minimum investment	Е	UR 75,000.0
Category	Bond	Planned administr. fee		0.00%	Savings plan		
Sub category	Corporate Bond	s Deposit fees	Deposit fees		UCITS / OGAW		Ye
Fund domicile	Luxembour	g Redemption charge		0.00%	Performance fee		0.00%
Tranch volume	(06/07/2023) USD 0.003 mil	I. Ongoing charges		-	Redeployment fee		0.00%
Total volume	(05/31/2024) USD 429.07 mil	I. Dividends			Investment comp	oany	
_aunch date	1/23/201	8				Nord	dea Inv. Fund
KESt report funds	N	0			562, Rue de	Neudorf, 2017	7, Luxembourç
Business year start	01.0	_					Luxembour
Sustainability type		-				https://v	www.nordea.lu
Fund manager	Eric Gold, Matt Jacob, Shu-Yang Tan an Mark Keho						
Performance	1M	6M YTD	1Y	2	2Y 3Y	5Y	Since star
Performance	-0.47% +5	07% +2.80%	+7.26%	+7.5	3% +15.76%	+20.43%	+36.51%
Performance p.a.	-		+7.24%	+3.69	9% +5.00%	+3.78%	+5.02%
Sharpe ratio	-3.27	1.34 0.69	0.62	-0	.01 0.17	0.00	0.1
Volatility	2.81% 4	93% 4.56%	5.55%	7.2	8% 7.16%	7.64%	7.45%
Worst month	0	47% -0.47%	-1.44%	-3.5	3% -3.53%	-9.09%	-9.09%
Best month	- 2	20% 2.20%	2.20%		7% 7.27%	7.27%	7.27%

Maximum loss

Austria, Germany, Switzerland

-1.07%

-1.07%

-1.07%

-3.85%

-8.70%

-8.70%

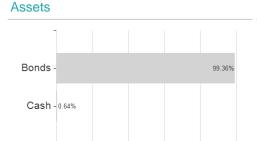
-19.12%

¹ Important note on update status: The displayed date refers exclusively to the calculation of the NAV.
2 The Mountain-View Data Fund Rating calculates a computative ranking for funds using yield, volatility and trend data. For more information visit MVD Funds Rating
3 Displays the Ethical-Dynamical Ratio calculated according to standard criteria. The maximum value is 100. For more information visit EDA



Nordea 1 - US High Yield Bond Fund - BI - EUR / LU0772964846 / A2JDU3 / Nordea Inv. Funds

Assessment Structure



40

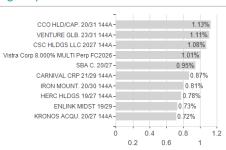
20

60

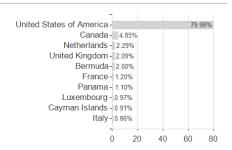
80

100

Largest positions



Countries



Issuer Duration Currencies

