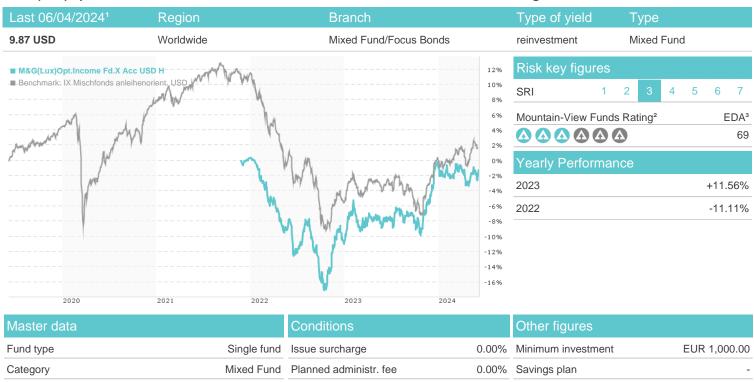




M&G(Lux)Opt.Income Fd.X Acc USD H / LU2402425677 / MG0018 / M&G Luxembourg



Master data		(
Fund type	Single fund	ı
Category	Mixed Fund	I
Sub category	Mixed Fund/Focus Bonds	[
Fund domicile	Luxembourg	I
Tranch volume	-	(
Total volume	(06/04/2024) EUR 9,430.74 mill.	
Launch date	11/23/2021	
KESt report funds	No	
Business year start	01.04.	
Sustainability type	-	
Fund manager	Richard Woolnough, Stefan Isaacs	

Conditions		Other figures
ssue surcharge	0.00%	Minimum investment
Planned administr. fee	0.00%	Savings plan
Deposit fees	0.40%	UCITS / OGAW
Redemption charge	3.00%	Performance fee
Ongoing charges	-	Redeployment fee
Dividends		Investment compar

M&G Luxembourg 16, Boulevard Royal, 2449, Luxembourg

Luxembourg

https://www.mandg.lu

Yes 0.00% 0.00%

Performance	1M	6M	YTD	1Y	2Y	3Y	5Y	Since start
Performance	+0.40%	+3.02%	-0.79%	+7.08%	+7.86%	-	-	-1.26%
Performance p.a.	-	-	-	+7.08%	+3.87%	-	-	-0.50%
Sharpe ratio	0.25	0.42	-1.04	0.57	0.01	-	-	-0.67
Volatility	6.17%	5.65%	5.45%	5.81%	6.79%	0.00%	0.00%	6.42%
Worst month	-	-2.19%	-2.19%	-2.19%	-4.84%	-4.84%	0.00%	-4.84%
Best month	-	4.29%	4.29%	4.30%	4.74%	4.74%	0.00%	4.74%
Maximum loss	-1.81%	-3.19%	-3.00%	-3.87%	-10.19%	0.00%	0.00%	-

Austria, Germany, Switzerland

¹ Important note on update status: The displayed date refers exclusively to the calculation of the NAV.
2 The Mountain-View Data Fund Rating calculates a computative ranking for funds using yield, volatility and trend data. For more information visit MVD Funds Rating



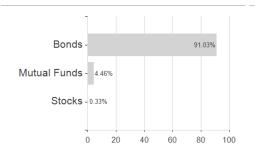


M&G(Lux)Opt.Income Fd.X Acc USD H / LU2402425677 / MG0018 / M&G Luxembourg

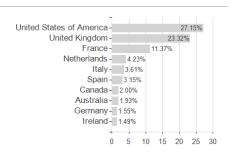
3 Displays the Ethical-Dynamical Ratio calculated according to standard criteria. The maximum value is 100. For more information visit EDA



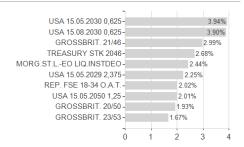
Assets



Countries



Largest positions



Issuer Duration Currencies

