



M&G(Lux)Opt.Income Fd.A MDis F1 SGD H / LU2249902789 / MG0015 / M&G Luxembourg

Last 05/14/2024 ¹	Region		Branch			Type of yield	Туре	
85.90 SGD	Worldwide		Mixed Fund/Focus Bonds			paying dividend Mixed Fund		
■ M&G(Lux)Opt.Income Fd.A ■ Benchmark: IX Mischfonds ar		2022	2023	0.52	0.446 3 -2% -3% -4% -5% -6% -7% -8% -9% -10% -11% -12% -13% -14%	Risk key figures SRI 1 Mountain-View Funds AAAAAA Yearly Performance 2023 2022 2021)	5 6 7 EDA ³ 70 +10.92% -10.34% +2.08%
Master data			Conditions			Other figures		
Fund type	Sin	gle fund	Issue surcharge		4.00%	Minimum investment		EUR 1,000.00
Category	Mixed Fund		Planned administr. fee 0.00%		0.00%	Savings plan		Yes
Sub category	Mixed Fund/Focus Bonds		Deposit fees 0.40%		0.40%	UCITS / OGAW		Yes
Fund domicile	Luxembourg		Redemption charge 0.00%		Performance fee		0.00%	
Tranch volume	-		Ongoing charges -		Redeployment fee		0.00%	
Total volume	(05/14/2024) EUR 9,445.21 mill.		Dividends		Investment compa	ny		
Launch date	11/19/2020 No 01.04.				0.45 SGD	16, Boulevard Royal, 2449, Luxemb		3 Luxembourg
KESt report funds					0.45 SGD			
Business year start			19.02.2024		0.52 SGD		Luxembourg https://www.mandg.lu	
Sustainability type	-				0.51 SGD		https://v	www.mandg.lu
Fund manager	Richard Woolnough, Stefa	in Isaacs	18.12.2023		0.51 SGD			
Performance	1M	6	M YTD	1Y		2Y 3Y	5Y	Since start
Performance	+0.77%	+5.11	% -1.61%	+5.38%	+7.2	9% -1.51%	-	+1.03%
Performance p.a.	-			+5.38%	+3.5	9% -0.51%	-	+0.29%
Sharpe ratio	1.07	1.	17 -1.52	0.27	-0	.03 -0.73	-	-0.64
Volatility	5.83%	5.77	% 5.38%	5.88%	6.8	2% 5.90%	0.00%	5.51%
Worst month	-	-2.27	% -2.27%	-2.27%	-4.7	8% -4.78%	0.00%	-4.78%
Best month	-	4.32	% 4.28%	4.32%	4.6	7% 4.67%	0.00%	4.67%
Maximum loss	-0.82%	-3.49	% -3.12%	-4.21%	-10.3	6% -17.43%	0.00%	-

Austria, Germany, Switzerland, Luxembourg

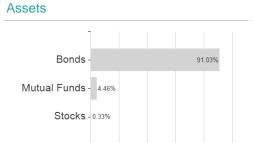
¹ Important note on update status: The displayed date refers exclusively to the calculation of the NAV.
2 The Mountain-View Data Fund Rating calculates a computative ranking for funds using yield, volatility and trend data. For more information visit MVD Funds Rating
3 Displays the Ethical-Dynamical Ratio calculated according to standard criteria. The maximum value is 100. For more information visit EDA





M&G(Lux)Opt.Income Fd.A MDis F1 SGD H / LU2249902789 / MG0015 / M&G Luxembourg

Assessment Structure

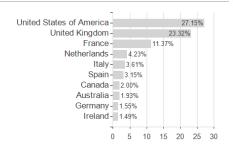


40

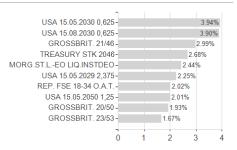
80

100





Largest positions



Issuer Duration Currencies

