



BSF Em.Mkts.Flex.Dynamic Bond F.I5 EUR / LU1722863567 / A2H715 / BlackRock (LU)

Last 09/25/2024 ¹	Region		Branch				Type of yield	Туре	
83.16 EUR	Emerging Markets		Al Hedgefonds	Single Strategy			paying dividend Alternative Invest		Investm.
BSF Em.Mkts.Flex.Dynamic Benchmark: IX AI opportunist		\\ _{\\\} \\\	2023	1.352	1.624 248	0 % 6 % 6 % 6 % 6 % 6 % 6 % 6 % 6 % 6 %	Risk key figures SRI 1 Mountain-View Funds - Yearly Performar 2023 2022 2021 2020 2019		+11.72% -0.55% -4.28% +0.62% +2.21%
Master data			Conditions				Other figures		
Fund type	Single	e fund	Issue surcharge		0.0	0%	Minimum investment	EUR	10,000,000.00
Category	Alternative Investments		Planned administr. fee	0.00%		0%	Savings plan		-
Sub category	Al Hedgefonds Single Strategy		Deposit fees	0.51%		1%	UCITS / OGAW		Yes
Fund domicile	Luxembourg		Redemption charge		0.0	0.00% Performance fee		0.00%	
Tranch volume	(09/25/2024) USD 0.833 mill.		Ongoing charges		-		Redeployment fee		0.00%
Total volume	(09/24/2024) USD 1,238.83 mill.		Dividends				Investment comp	any	
Launch date	11/22/2017 No 01.06.		20.09.2024		1.62 EUR			BlackRock	
KESt report funds			20.06.2024	1.35 EUR		35a Avenue JF Kennedy, 1855,		5, Luxemburg	
Business year start			20.03.2024		1.26 EUR				Luxembourg
Sustainability type			20.12.2023		1.17 EUR			https://www.l	olackrock.com
Fund manager	Amer Bisat, Laurent De		20.09.2023		1.17 E	UR			
Performance	Michal W 1 M		M YTD	1Y		2	2Y 3Y	5Y	Since start
Performance	+1.51%	+2.49	+4.89%	+11.58%	+1	12.23	3% +13.73%	+9.23%	+0.79%
Performance p.a.	-			+11.54%	+	⊦ 5.97	7% +4.39%	+1.78%	+0.12%
Sharpe ratio	4.01	0.2	28 0.62	1.31		0.	37 0.13	-0.19	-0.40
Volatility	4.13%	5.59	% 5.33%	6.23%		6.90	7.37%	8.59%	8.36%
Worst month	-	-0.74	% -0.74%	-0.74% -1.9		-1.98	3% -3.11%	-10.25%	-10.25%
Best month	-	1.99	% 2.87%	3.33%		3.33	3.84%	3.84%	4.66%
Maximum loss	-0.73%	-2.15	-2.15%	-2.15%	-	-7.40	9.83%	-14.57%	-

Austria, Germany, Switzerland, Luxembourg, Czech Republic

¹ Important note on update status: The displayed date refers exclusively to the calculation of the NAV.
2 The Mountain-View Data Fund Rating calculates a computative ranking for funds using yield, volatility and trend data. For more information visit MVD Funds Rating
3 Displays the Ethical-Dynamical Ratio calculated according to standard criteria. The maximum value is 100. For more information visit EDA

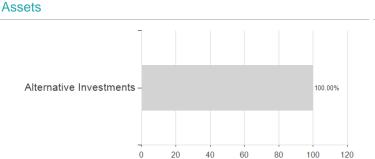




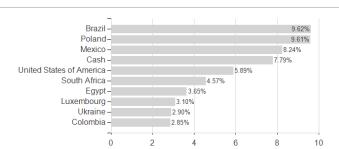
BSF Em.Mkts.Flex.Dynamic Bond F.I5 EUR / LU1722863567 / A2H715 / BlackRock (LU)

Assessment Structure


A33033IIICIT Ottubiare



Countries



Largest positions



Currencies

