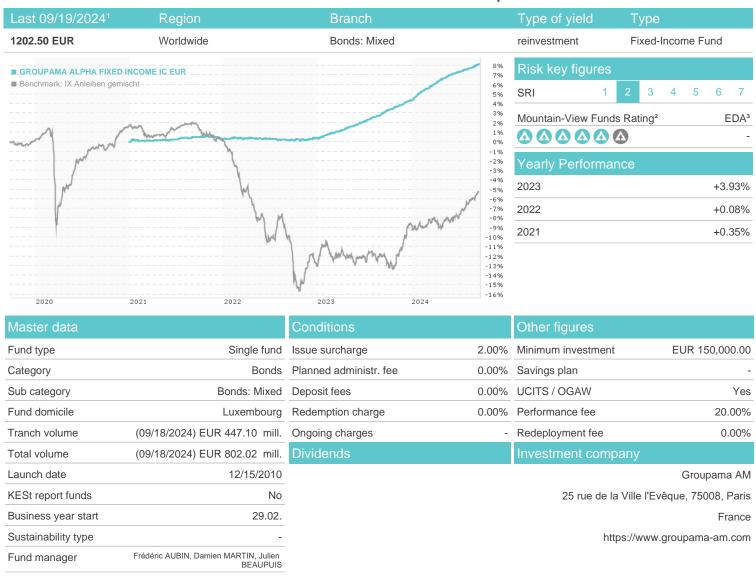




GROUPAMA ALPHA FIXED INCOME IC EUR / LU0571101715 / A1W8VC / Groupama AM



Performance	1M	6M	YTD	1Y	2Y	3Y	5Y	Since start
Performance	+0.36%	+2.14%	+3.63%	+4.85%	+7.95%	+7.56%	-	+8.17%
Performance p.a.	-	-	-	+4.83%	+3.89%	+2.46%	-	+2.13%
Sharpe ratio	1.97	1.87	3.81	3.44	1.01	-2.24	-	-3.03
Volatility	0.45%	0.45%	0.43%	0.40%	0.44%	0.44%	0.00%	0.44%
Worst month	-	0.24%	0.24%	0.24%	-0.08%	-0.19%	0.00%	-0.19%
Best month	-	0.54%	0.68%	0.68%	0.68%	0.68%	0.00%	0.68%
Maximum loss	-0.07%	-0.07%	-0.07%	-0.07%	-0.18%	-0.52%	0.00%	-

Distribution permissior

Switzerland, Luxembourg, Czech Republic

¹ Important note on update status: The displayed date refers exclusively to the calculation of the NAV.

² The Mountain-View Data Fund Rating calculates a computative ranking for funds using yield, volatility and trend data. For more information visit MVD Funds Rating

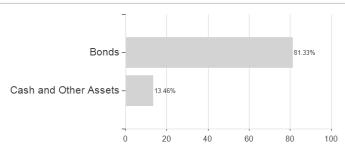
³ Displays the Ethical-Dynamical Ratio calculated according to standard criteria. The maximum value is 100. For more information visit

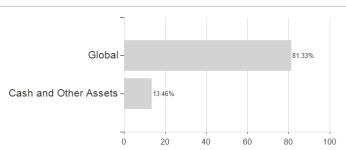




GROUPAMA ALPHA FIXED INCOME IC EUR / LU0571101715 / A1W8VC / Groupama AM







Rating Issuer

