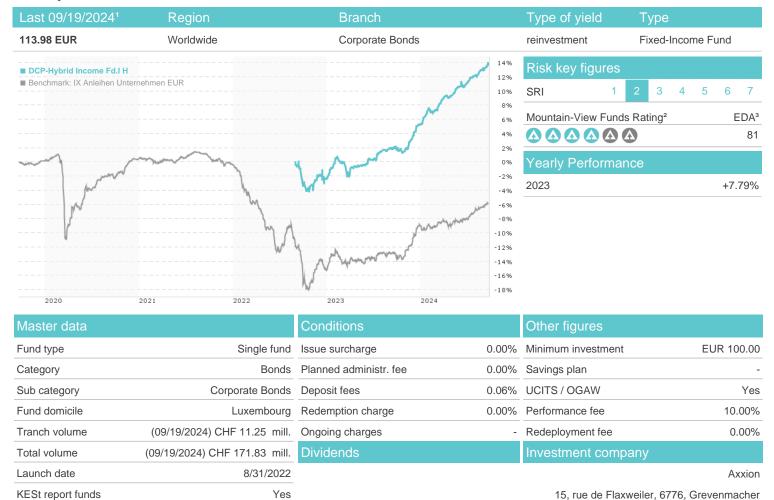




Luxembourg

https://www.axxion.lu

DCP-Hybrid Income Fd.I H / LU2514099865 / A3DTDX / Axxion



| Performance | 1M | 6M | YTD | 1Y | 2Y | 3Y | 5Y | Since start |
|------------------|--------|--------|--------|---------|---------|--------|-------|-------------|
| Performance | +0.97% | +5.13% | +8.23% | +11.66% | +14.97% | - | - | +13.98% |
| Performance p.a. | - | - | - | +11.62% | +7.21% | - | - | +6.58% |
| Sharpe ratio | 6.05 | 4.44 | 5.18 | 4.88 | 1.39 | - | - | 1.13 |
| Volatility | 1.41% | 1.57% | 1.59% | 1.68% | 2.71% | 0.00% | 0.00% | 2.78% |
| Worst month | - | 0.37% | -0.23% | -0.36% | -3.33% | -3.33% | 0.00% | -3.33% |
| Best month | - | 1.52% | 2.22% | 2.22% | 2.22% | 2.22% | 0.00% | 2.22% |
| Maximum loss | -0.31% | -0.66% | -0.70% | -0.88% | -3.31% | 0.00% | 0.00% | _ |

Distribution permission

Business year start

Sustainability type

Fund manager

Austria, Germany, Switzerland, Czech Republic

01.01.

¹ Important note on update status: The displayed date refers exclusively to the calculation of the NAV.

² The Mountain-View Data Fund Rating calculates a computative ranking for funds using yield, volatility and trend data. For more information visit MVD Funds Rating

³ Displays the Ethical-Dynamical Ratio calculated according to standard criteria. The maximum value is 100. For more information visit EDA





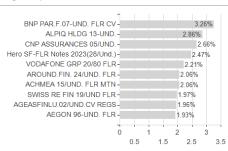
DCP-Hybrid Income Fd.I H / LU2514099865 / A3DTDX / Axxion

Assessment Structure

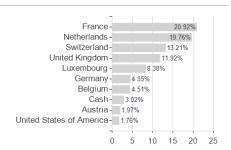
Assets Bonds - 93.37% Cash - 3.02% Stocks - 1.42%

40

Largest positions



Countries



Issuer Duration Currencies

100

