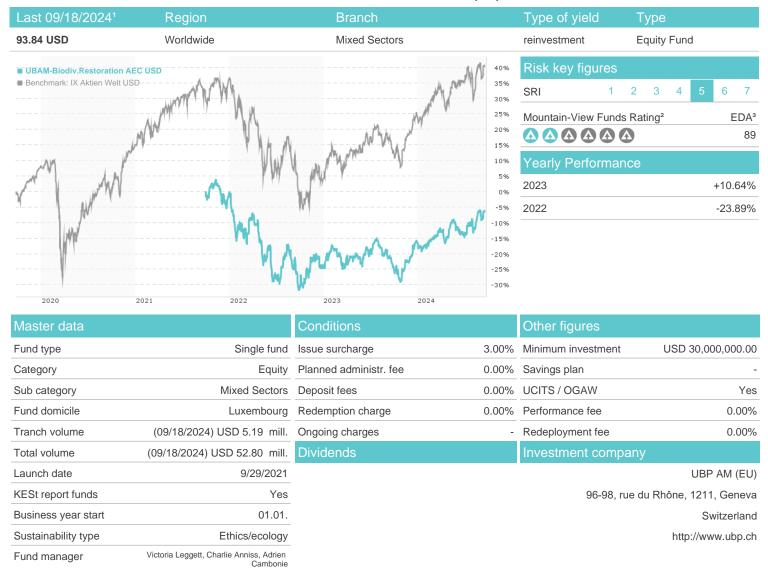




## UBAM-Biodiv.Restoration AEC USD / LU2351038695 / A3C4M8 / UBP AM (EU)



Performance	1M	6M	YTD	1Y	2Y	3Y	5Y	Since start
Performance	+2.49%	+9.58%	+11.52%	+18.92%	+26.21%	-6.16%	-	-6.16%
Performance p.a.	-	-	-	+18.86%	+12.34%	-2.12%	-	-2.12%
Sharpe ratio	2.91	1.33	1.13	1.22	0.60	-	-	-0.33
Volatility	10.81%	12.31%	11.60%	12.70%	14.75%	0.00%	0.00%	16.92%
Worst month	-	-3.51%	-3.51%	-6.41%	-10.28%	-12.30%	0.00%	-12.30%
Best month	-	6.06%	8.00%	8.28%	8.88%	10.11%	0.00%	10.11%
Maximum loss	-3.28%	-6.11%	-6.11%	-10.01%	-16.51%	0.00%	0.00%	-

### Distribution permission

Austria, Germany, Switzerland, Luxembourg

<sup>1</sup> Important note on update status: The displayed date refers exclusively to the calculation of the NAV.

<sup>2</sup> The Mountain-View Data Fund Rating calculates a computative ranking for funds using yield, volatility and trend data. For more information visit MVD Funds Rating

<sup>3</sup> Displays the Ethical-Dynamical Ratio calculated according to standard criteria. The maximum value is 100. For more information visit



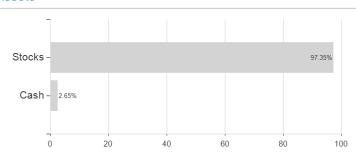


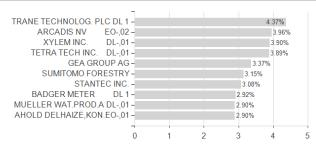
## UBAM-Biodiv.Restoration AEC USD / LU2351038695 / A3C4M8 / UBP AM (EU)

### Assessment Structure



# Largest positions





Countries Branches Currencies



