



Global Real Estate Value Fund - C - CHF / LI0402109719 / A2JMV2 / VP Fund Sol. (LI)

			Branch			Type of yield	Type	
101.36 CHF	Worldwide		Real Estate Fur	nd/Equity		paying dividend	Real Estate Fund	Investment
■ Global Real Estate Value Fu	ind - C - CHF	L.			35%	Risk key figures	;	
■ Benchmark: IX Immobilien Aktienfonds					30% 25%	SRI 1	2 3 4	5 6 7
	- N.	A			20%	Mountain-View Fun	ds Rating²	EDA ³
	My.	N V			15%		\triangle	-
www.		₩\	<u>_</u>		5%	Yearly Performa	ance	
P.V.Y	Jahry Marky M	M.	M/\	-	0%	2023		+0.93%
	in the street	M. M	W YWW	May sel	-5% -10%	2022		-30.77%
In the war	ahrea an '	M. A	W.	Y Y VIV	-15%	2021		+17.46%
My and A			l w/\	Much Much	-20% -25%			
			May by Janky Aughar Ma	3 74 14	-30%			
2020	2021 2022		2023	2024	-35%			
Master data			Conditions			Other figures		
Fund type	Single fund		Issue surcharge		1.00%	Minimum investmer	nt	UNT 1
Category	Real Estate		Planned administr. fee		0.00%	Savings plan		-
Sub category	Real Estate Fund/Equity		Deposit fees		0.00%	UCITS / OGAW		Yes
Fund domicile	Liechtenstein		Redemption charge		0.00%	Performance fee		15.00%
Tranch volume	(09/19/2024) USD 6.70 mill.		Ongoing charges		-	Redeployment fee 0.00		0.00%
Total volume	(09/19/2024) USD 26.00 mill.		Dividends			Investment com	pany	
Launch date	5,	/26/2020					VP	Fund Sol. (LI)
KESt report funds		Yes					Aeulestrasse 6	, 9490, Vaduz
Business year start		01.01.						Liechtenstein
Sustainability type							vpfundsolution	s.vpbank.com
Fund manager	Hazelview Securities Inc.,							
Performance	1M	61	M YTD	1Y	2	2Y 3Y	5Y	Since start
Performance	+5.81%	+13.519	% +7.12%	+14.43%	+2.1	4% -20.63%	-	+1.36%
Performance p.a.	-			+14.39%	+1.00	6% -7.41%	-	+0.31%
Sharpe ratio	9.62	1.8	1 0.48	0.69	-0	.14 -0.65	-	-0.20
Sharpe ratio								
Volatility	9.47%	13.969	% 13.98%	15.86%	16.8	6% 16.71%	0.00%	15.50%

Germany

Best month

Maximum loss

-0.95%

6.44%

-7.84%

7.69%

-10.35%

9.59%

-12.16%

9.59%

-24.87%

9.59%

-42.05%

9.59%

0.00%

9.59%


¹ Important note on update status: The displayed date refers exclusively to the calculation of the NAV.
2 The Mountain-View Data Fund Rating calculates a computative ranking for funds using yield, volatility and trend data. For more information visit MVD Funds Rating

³ Displays the Ethical-Dynamical Ratio calculated according to standard criteria. The maximum value is 100. For more information visit EDA



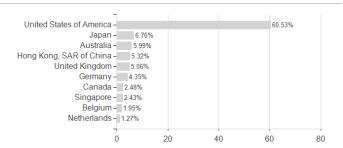
Global Real Estate Value Fund - C - CHF / LI0402109719 / A2JMV2 / VP Fund Sol. (LI)

Assessment Structure



40

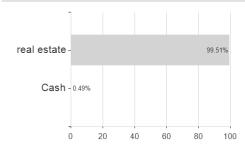
Countries



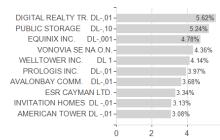
Branches







20



100

