



Swisscanto(CH)IPF I I.R.E.F.N.A.i.NT / CH0215804730 / A2N58F / Swisscanto Fondsl.

Last 04/26/2024 ¹	Region	Branch		Type of yield	Туре		
165.97 CHF	North America	Real Estate Fund/E	quity	reinvestment	Real Estate Investment Fund		
■ Swisscanto(CH)IPF I I.R.E.F.N.A.i.NT		J	55%	Risk key figures			
■ Benchmark: IX Immobilien A	ktienfonds		45% 45%	SRI 1	2 3 4 5 6 7		
		₩. /	35%	Mountain-View Funds			
		V 14 A	30%		-		
		V"V	20%	Yearly Performan	ce		
MMM	1 m m n	This is	10%	2023	+2.69%		
my my	W. A.M.	7	0%	2022	-23.72%		
	mary	Mar	-5% 	2021	+50.71%		
(M _n) ^{(N}			-15%				
	'	Mary June Mary	-25%				
2020	2021 2022	2023	2024				
Master data		Conditions		Other figures			
Fund type	Single fund	Issue surcharge	2.00%	Minimum investment	UNT 0		
Category	Real Estate	Planned administr. fee	0.00%	Savings plan	-		
Sub category	Real Estate Fund/Equity	Deposit fees 0.00%		UCITS / OGAW			
Fund domicile	Switzerland	Redemption charge 2.00%		Performance fee	0.00%		
Tranch volume	(04/26/2024) CHF 185.48 mill.	Ongoing charges	-	Redeployment fee	0.00%		
Total volume	(04/26/2024) CHF 185.48 mill.	Dividends		Investment compa	any		
Launch date	10/15/2013	_			Swisscanto Fondsl.		
KESt report funds	No	No Bahnhofstraße 9, 8001, Zürich					
Business year start	01.05. Switzerla						
Sustainability type	-		https://www.swisscanto.ch				

Fund manager	Zürcher Kantonalhank

Fund manager	Zürcher Kantonalbank							
Performance	1M	6M	YTD	1Y	2Y	3Y	5Y	Since start
Performance	-1.90%	+15.29%	+0.87%	+7.66%	-21.28%	-4.32%	-	+19.09%
Performance p.a.	-	-	-	+7.64%	-11.26%	-1.46%	-	+5.46%
Sharpe ratio	-1.20	1.63	-0.07	0.22	-0.72	-0.27	-	0.08
Volatility	20.03%	17.90%	16.08%	17.33%	21.11%	19.84%	0.00%	19.64%
Worst month	-	-5.17%	-5.13%	-5.17%	-11.33%	-11.33%	0.00%	-11.33%
Best month	-	6.38%	6.38%	6.38%	9.88%	9.88%	0.00%	9.88%
Maximum loss	-7.22%	-7.22%	-7.22%	-14.30%	-34.38%	-34.60%	0.00%	-

Switzerland

¹ Important note on update status: The displayed date refers exclusively to the calculation of the NAV.
2 The Mountain-View Data Fund Rating calculates a computative ranking for funds using yield, volatility and trend data. For more information visit MVD Funds Rating

³ Displays the Ethical-Dynamical Ratio calculated according to standard criteria. The maximum value is 100. For more information visit EDA





Swisscanto(CH)IPF I I.R.E.F.N.A.i.NT / CH0215804730 / A2N58F / Swisscanto Fondsl.

Investment strategy

The fund primarily invests in shares and other equity securities and shares in real estate investment companies or real estate investment funds (in particular REITs) that are part of the benchmark index. Reference index: FTSE EPRA Nareit North America Index TR Gross

Investment goa

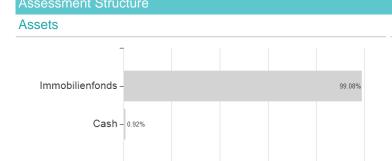
The investment objective of the fund is to replicate the return and risk characteristics of the benchmark index.

60

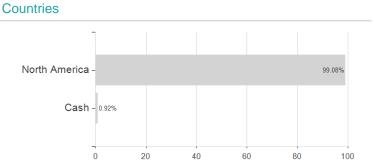
80

100

Largest positions

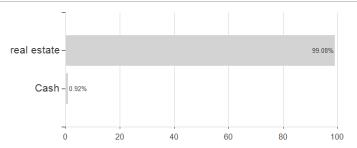


20



Branches

0



40

