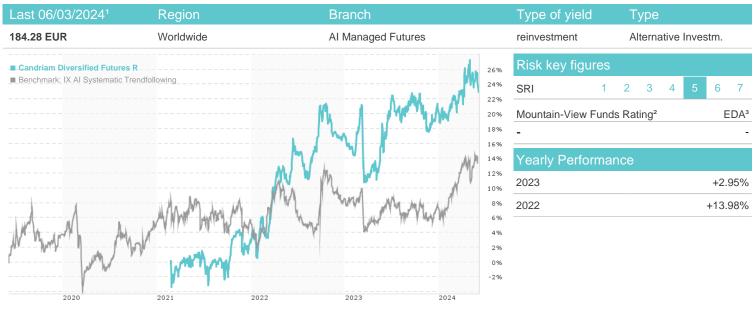




www.candriam.com

Candriam Diversified Futures R / FR0013305190 / A2PGKZ / Candriam



2020	2021 2022	2023	2024		
Master data		Conditions		Other figures	
Fund type	Single fund	Issue surcharge	1.00%	Minimum investment	UNT 0
Category	Alternative Investments	Planned administr. fee	0.00%	Savings plan	-
Sub category	Al Managed Futures	Deposit fees	0.00%	UCITS / OGAW	Yes
Fund domicile	France	Redemption charge	1.00%	Performance fee	20.00%
Tranch volume	(06/03/2024) EUR 34.95 mill.	Ongoing charges	-	Redeployment fee	0.00%
Total volume	(06/03/2024) EUR 260.33 mill.	Dividends		Investment company	
Launch date	11/16/2009				Candriam
KESt report funds	Yes			19-21 route d'Aı	lon, 8009, Strassen
Business year start	01.01.				Luxembourg

		IVIAUCITATIU						
Performance	1M	6M	YTD	1Y	2Y	3Y	5Y	Since start
Performance	-0.79%	+3.66%	+2.08%	+5.39%	+9.77%	+22.08%	-	+22.99%
Performance p.a.	-	-	-	+5.40%	+4.76%	+6.87%	-	+6.52%
Sharpe ratio	-1.57	0.43	0.14	0.21	0.12	0.39	-	0.34
Volatility	8.05%	8.64%	9.07%	7.91%	8.27%	8.01%	0.00%	8.04%
Worst month	-	-2.28%	-2.28%	-2.42%	-6.15%	-6.15%	0.00%	-6.15%
Best month	-	3.38%	3.38%	6.10%	6.10%	6.10%	0.00%	6.10%

-4.25%

-8.79%

-8.79%

0.00%

-3.37%

Sustainability type

Fund manager

Maximum loss

Austria, Germany, Switzerland

Steeve Brument, Roland Juhel, Johann Mauchand

-2.21%

-3.37%

¹ Important note on update status: The displayed date refers exclusively to the calculation of the NAV.
2 The Mountain-View Data Fund Rating calculates a computative ranking for funds using yield, volatility and trend data. For more information visit MVD Funds Rating
3 Displays the Ethical-Dynamical Ratio calculated according to standard criteria. The maximum value is 100. For more information visit EDA





Candriam Diversified Futures R / FR0013305190 / A2PGKZ / Candriam

Assessment Structure

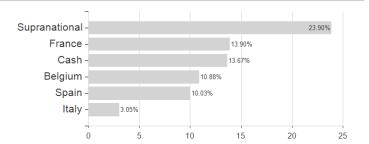
7 tooosomont Otractar

Assets

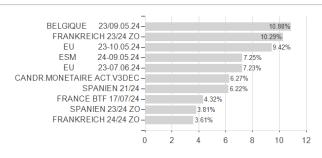
Alternative Investments – 100.00%

20

Countries



Largest positions



40

60

80

100

120

Currencies

