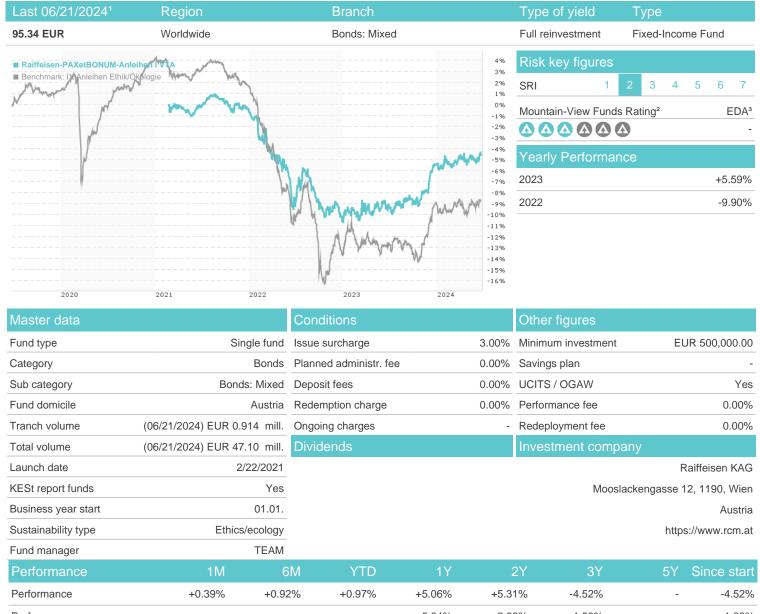




Raiffeisen-PAXetBONUM-Anleihen I VTA / AT0000A28LG0 / 0A28LG / Raiffeisen KAG



Performance	1M	6M	YTD	1Y	2Y	3Y	5Y	Since start
Performance	+0.39%	+0.92%	+0.97%	+5.06%	+5.31%	-4.52%	-	-4.52%
Performance p.a.	-	-	-	+5.04%	+2.62%	-1.53%	-	-1.38%
Sharpe ratio	0.37	-0.66	-0.57	0.44	-0.29	-1.45	-	-1.46
Volatility	2.64%	2.81%	2.87%	3.07%	3.79%	3.62%	0.00%	3.49%
Worst month	-	-0.46%	-0.46%	-0.46%	-3.15%	-3.15%	0.00%	-3.15%
Best month	-	1.92%	1.92%	1.92%	3.58%	3.58%	0.00%	3.58%
Maximum loss	-0.50%	-1.08%	-1.08%	-1.08%	-5.23%	-11.49%	0.00%	-

Austria, Germany


¹ Important note on update status: The displayed date refers exclusively to the calculation of the NAV.
2 The Mountain-View Data Fund Rating calculates a computative ranking for funds using yield, volatility and trend data. For more information visit MVD Funds Rating

³ Displays the Ethical-Dynamical Ratio calculated according to standard criteria. The maximum value is 100. For more information visit EDA

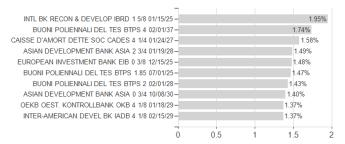


Raiffeisen-PAXetBONUM-Anleihen I VTA / AT0000A28LG0 / 0A28LG / Raiffeisen KAG

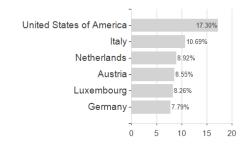
Assessment Structure



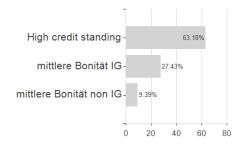
Largest positions



Countries Rating Currencies



20



100

