



# Robeco Digital Innovations F EUR / LU1602110758 / A2P1G0 / Robeco Inst. AM

Last 06/20/20241	Region		Branch			Type of yield	Туре	
239.62 EUR	Worldwide	orldwide Sector Technolo		ogy		reinvestment	Equity Fund	<u> </u>
■ Robeco Digital Innovations F EU  ■ Benchmark: IX Aktien Technologie		M			100% 90% 80% 70% 60% 50% 40% 30% 20% 10%	Risk key figures SRI 1  Mountain-View Fund A A A A  Yearly Performa 2023 2022 2021 2020	2 3 4 ds Rating²	5 6 7  EDA <sup>3</sup> 81  +33.52%  -27.10%  +33.01%  +22.64%
					-10%	2019		+36.34%
2020	2021 202	2	2023	2024	-2070			
Master data			Conditions			Other figures		
Fund type	Single		Issue surcharge		0.00%	Minimum investmen	t	UNT 1
Category			Planned administr. fee		0.00%	Savings plan		
Sub category	Sector Technology		Deposit fees		0.00%	UCITS / OGAW		Yes
Fund domicile	Luxembourg		Redemption charge		0.00%			0.00%
Tranch volume			Ongoing charges		-	Redeployment fee		0.00%
	06/20/2024) EUR 271.63		Dividends			Investment com		
Launch date	5/24/2							beco Inst. AM
KESt report funds		Yes					Weena 850, 30	
Business year start	01	1.01.						Netherlands
Sustainability type	Marca van Lant Ctaaf Darge	-					https://ww	w.robeco.com
Fund manager Performance	Marco van Lent, Steef Berga	61	M YTD	1Y	9	2Y 3Y	5Y	Since start
Performance		-14.39		+21.09%	+48.4		+97.90%	+139.62%
Performance p.a.	-			+21.02%	+21.8	4% +8.87%	+14.61%	+13.13%
Sharpe ratio	0.81	1.9	95 1.76	1.25	1	.04 0.28	0.54	0.51
Volatility	12.34%	13.97		13.86%	17.4	7% 18.53%	20.04%	18.53%
Worst month	-	-3.89	% -3.89%	-3.89%	-9.5	7% -10.58%	-12.55%	-12.55%
Best month	-	5.75	% 5.75%	10.52%	13.7	6% 13.76%	13.76%	13.76%
Maximum loss	-3.77%	-6.40	% -6.40%	-10.88%	-17.3	0% -29.68%	-31.57%	-

Austria, Germany, Switzerland, Luxembourg


<sup>1</sup> Important note on update status: The displayed date refers exclusively to the calculation of the NAV.
2 The Mountain-View Data Fund Rating calculates a computative ranking for funds using yield, volatility and trend data. For more information visit MVD Funds Rating
3 Displays the Ethical-Dynamical Ratio calculated according to standard criteria. The maximum value is 100. For more information visit EDA



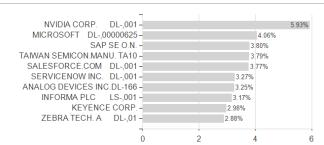


# Robeco Digital Innovations F EUR / LU1602110758 / A2P1G0 / Robeco Inst. AM

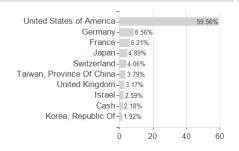
#### Assessment Structure



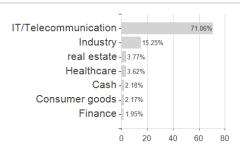
### Largest positions



Countries Branches Currencies



20



100

