



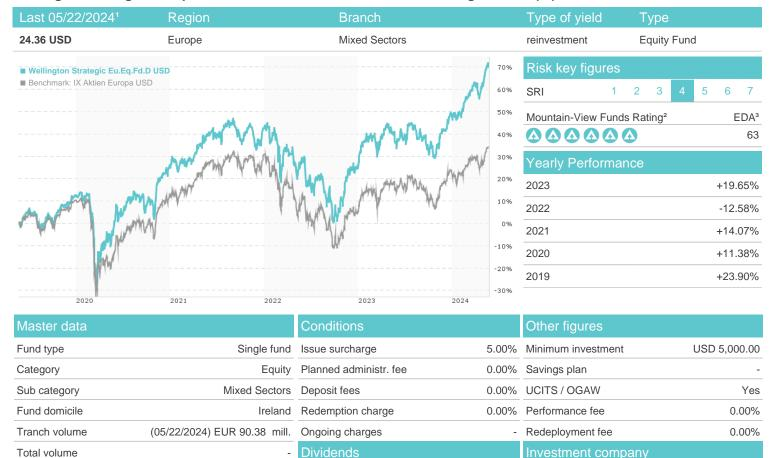
Wellington Strategic Eu.Eq.Fd.D USD / IE00B839Y076 / A1W03P / Wellington M.Fd.(IE)

1/17/2013

Yes

01.01.

Dirk Enderlein



Wellington M.Fd.(IE)

Cardinal Place, 80 Victoria Street, SW1E 5JL,

United Kingdom

https://www.wellingtonfunds.com

Performance	1M	6M	YTD	1Y	2Y	3Y	5Y	Since start
Performance	+7.23%	+21.22%	+14.23%	+20.72%	+33.28%	+21.74%	+68.27%	+58.17%
Performance p.a.	-	-	-	+20.66%	+15.45%	+6.78%	+10.96%	+7.25%
Sharpe ratio	14.15	4.04	3.48	1.33	0.68	0.17	0.37	0.19
Volatility	9.18%	10.79%	10.72%	12.70%	17.16%	17.68%	19.58%	18.26%
Worst month	-	-0.77%	-0.77%	-7.61%	-8.25%	-8.25%	-13.50%	-13.50%
Best month	-	8.39%	5.23%	8.39%	10.56%	10.56%	17.86%	17.86%
Maximum loss	-0.92%	-4.39%	-4.39%	-10.83%	-22.72%	-31.72%	-35.49%	-

Distribution permission

Launch date

KESt report funds

Business year start

Sustainability type

Fund manager

Austria, Germany, Switzerland

¹ Important note on update status: The displayed date refers exclusively to the calculation of the NAV.
2 The Mountain-View Data Fund Rating calculates a computative ranking for funds using yield, volatility and trend data. For more information visit MVD Funds Rating


³ Displays the Ethical-Dynamical Ratio calculated according to standard criteria. The maximum value is 100. For more information visit EDA



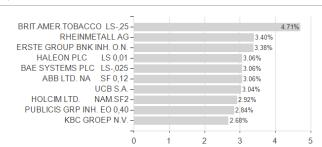


Wellington Strategic Eu.Eq.Fd.D USD / IE00B839Y076 / A1W03P / Wellington M.Fd.(IE)

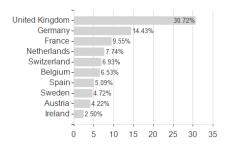
Assessment Structure



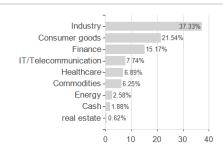
Largest positions



Countries Branches Currencies



20



100

