

baha WebStation

www.baha.com

UBS(Lux)Em.Eco.F.-GI.B.(USD)I-A1 a.USD / LU0426895305 / A0X8PU / UBS Fund M. (LU)

Last 06/03/2024¹	Region		Branch			Type of yield	Туре	
178.01 USD	Emerging Markets	Emerging Markets		Bonds: Focus Public Sector		reinvestment	Fixed-Inco	ome Fund
UBS(Lux)Em.Eco.FGI.B.(USD Benchmark: IX Anleihen Staaten			Manan	110 110 110 110 110 110 110 110	2% 4% 6% 8% 0% 2%	Risk key figuresSRI1Mountain-View FunctAAAAYearly Performation2023202220212020	2 3 4 ds Rating ²	5 6 7 EDA ³ 75 +12.70% -18.85% -2.11% +4.83%
2020	2021	2022	2023	2024				

Master data		C				
Fund type	Single fund					
Category	Bonds					
Sub category	Bonds: Focus Public Sector					
Fund domicile	Luxembourg					
Tranch volume	(06/03/2024) USD 9.44 mill.	0				
Total volume	(06/03/2024) USD 503.67 mill.	D				
Launch date	5/18/2009					
KESt report funds	Yes					
Business year start	01.09.					
Sustainability type	-					
Fund manager Federico Kaune,David Michael,Tony Appiał						

Conditions		Other figures			
sue surcharge 3.00%		Minimum investment	UNT 0		
Planned administr. fee 0.00%		Savings plan			
Deposit fees 0.00%		UCITS / OGAW	Yes		
Redemption charge	0.00%	Performance fee	0.00%		
Ongoing charges	-	Redeployment fee	0.00%		
Dividends		Investment company			
			UBS Fund M. (LU)		
		33A avenue J.F. Kennedy, 1855, Luxembour Luxembour			

https://www.ubs.com

Performance	1M	6M	YTD	1Y	2Y	3Y	5Y	Since start
Performance	+1.11%	+9.26%	+4.90%	+16.74%	+13.74%	-5.35%	+5.44%	+7.49%
Performance p.a.	-	-	-	+16.79%	+6.64%	-1.81%	+1.06%	+1.38%
Sharpe ratio	1.85	2.35	1.32	1.81	0.35	-0.69	-0.26	-0.24
Volatility	5.44%	6.70%	6.28%	7.20%	8.16%	8.08%	10.28%	10.05%
Worst month	-	-1.89%	-1.89%	-2.77%	-6.72%	-6.72%	-15.02%	-15.02%
Best month	-	4.60%	4.60%	6.56%	7.35%	7.35%	7.35%	7.35%
Maximum loss	-1.57%	-3.45%	-3.45%	-7.02%	-13.65%	-29.82%	-29.82%	-

Austria, Germany, Switzerland

1 Important note on update status: The displayed date refers exclusively to the calculation of the NAV. 2 The Mountain-View Data Fund Rating calculates a computative ranking for funds using yield, volatility and trend data. For more information visit <u>MVD Funds Rating</u> 3 Displays the Ethical-Dynamical Ratio calculated according to standard criteria. The maximum value is 100. For more information visit <u>EDA</u>

DISCLAIMER: The information on this page are for informational purposes only and should neither an offer to sell nor a solicitation for the purchase of the security or recommendation in favor of the security to be understood, baha GmbH assumes no liability despite thorough searches for the accuracy of the data. Funds data from: www.mountain-view.com. Fact Sheet created by: www.baha.com Created: 06/05/202-

5.90%

4.18%

4.17%

3.70%

3.64%

3.50%

4

6

2 78%

2.74%

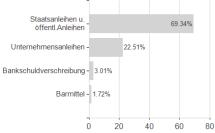
2.63%

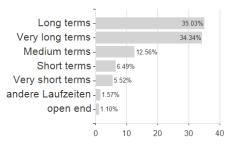
2.60%

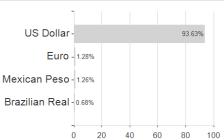
2

UBS(Lux)Em.Eco.F.-GI.B.(USD)I-A1 a.USD / LU0426895305 / A0X8PU / UBS Fund M. (LU)

Assessment Structure Assets Largest positions Countries UNITED STATES TB 0.00000% 11.04.24-10.10.24 -1.77% Mexico-AEGYPTEN 21/33 MTN REGS -1.57% Colombia-Bonds 96.89% PEMEX 20/50 -1.56% Eavpt -USA 23/24 ZO -1.55% Argentina PEMEX 22/32 -1.51% Chile -Cash - 1.72% UBS L.BD.CH.HY U-X-DLA -1,39% United States of America-GHANA 21/34 MTN REGS-1.28% Angola-Mutual Funds - 1.39% Brazil SRI LANKA 19/30 REGS -1.27% Nigeria-AEGYPTEN 21/51 MTN REGS -1,19% Ghana-BQE TUNISIE 19/26 REGS -1.17% 0 20 40 60 80 100 0 0.5 1 1.5 2 Duration Currencies Issuer







0