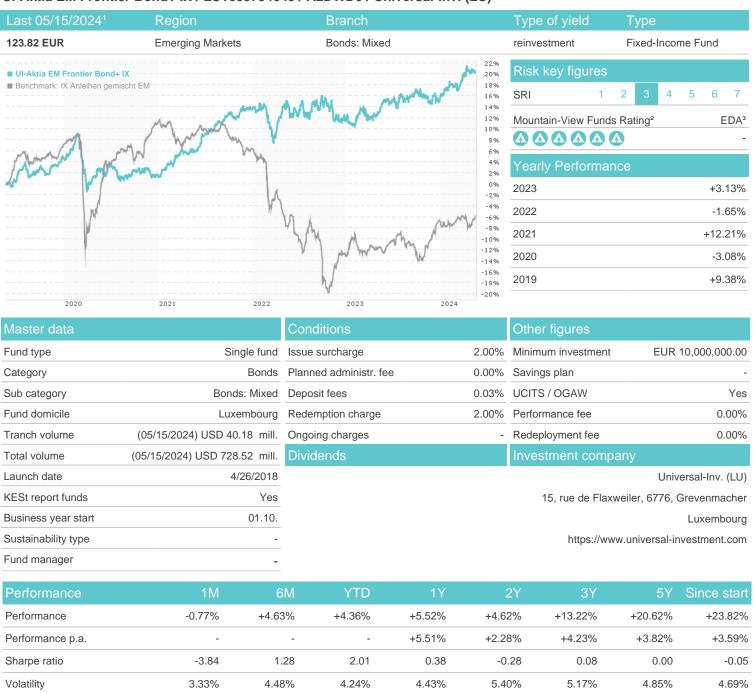




UI-Aktia EM Frontier Bond+ IX / LU1669794049 / A2DWD0 / Universal-Inv. (LU)



1 diretinaries								Omioo otart
Performance	-0.77%	+4.63%	+4.36%	+5.52%	+4.62%	+13.22%	+20.62%	+23.82%
Performance p.a.	-	-	-	+5.51%	+2.28%	+4.23%	+3.82%	+3.59%
Sharpe ratio	-3.84	1.28	2.01	0.38	-0.28	0.08	0.00	-0.05
Volatility	3.33%	4.48%	4.24%	4.43%	5.40%	5.17%	4.85%	4.69%
Worst month	-	-1.19%	-0.29%	-1.19%	-1.54%	-2.85%	-7.78%	-7.78%
Best month	-	1.58%	1.58%	2.58%	2.59%	5.04%	5.04%	5.04%
Maximum loss	-0.87%	-1.43%	-1.42%	-2.29%	-4.75%	-6.23%	-9.57%	-

Austria, Germany

¹ Important note on update status: The displayed date refers exclusively to the calculation of the NAV.

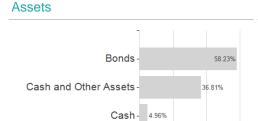
² The Mountain-View Data Fund Rating calculates a computative ranking for funds using yield, volatility and trend data. For more information visit MVD Funds Rating

³ Displays the Ethical-Dynamical Ratio calculated according to standard criteria. The maximum value is 100. For more information visit EDA

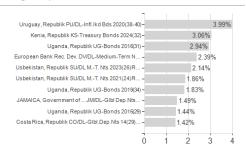


UI-Aktia EM Frontier Bond+ IX / LU1669794049 / A2DWD0 / Universal-Inv. (LU)

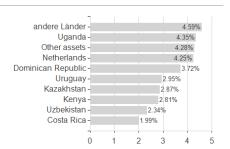
Assessment Structure



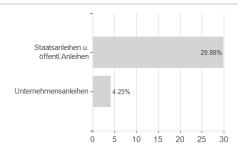
Largest positions



Countries



Issuer Duration Currencies



20

40

60

