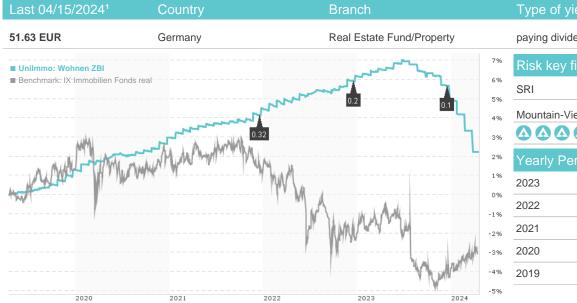


## baha WebStation

www.baha.com

## Unilmmo: Wohnen ZBI / DE000A2DMVS1 / A2DMVS / ZBI Fondsmanagement



Type of yield	Type of yield Type							
paying dividend	Real Estate Investment dividend Fund						ent	
Risk key figures								
SRI	1	2	3	4	5	6	7	
Mountain-View Funds Rating <sup>2</sup> EDA <sup>3</sup>								
Yearly Performance								
2023						-1.17%		
2022						+1.62%		
2021						+1.47%		
2020						+1.	67%	
2019						+2.	03%	

Master data		Conditions		Other figures	
Fund type	Single fund	Issue surcharge	5.00%	Minimum investment	UNT 0
Category	Real Estate	Planned administr. fee	0.00%	Savings plan	Yes
Sub category	Real Estate Fund/Property	Deposit fees	0.00%	UCITS / OGAW	-
Fund domicile	Germany	Redemption charge	0.00%	Performance fee	0.00%
Tranch volume	-	Ongoing charges	(09/30/2022) 1.11%	Redeployment fee	0.00%
Total volume	-	Dividends		Investment company	
Launch date	7/28/2017	14.12.2023	0.10 EUR	ZBI For	ndsmanagement
KESt report funds	Yes	15.12.2022	0.20 EUR	Weißfrauenstraße 7, 60311, Fr	ankfurt am Main
Business year start	01.10.	16.12.2021	0.32 EUR		Germany
Sustainability type	-	10.12.2020	0.24 EUR	https://www.unio	n-investment.de
Fund manager	-	12.12.2019	0.43 EUR		

Performance	1M	6M	YTD	1Y	2Y	3Y	5Y	Since start
Performance	-1.07%	-3.89%	-2.58%	-4.03%	-2.50%	-1.17%	+2.24%	+6.69%
Performance p.a.	-	-	-	-4.04%	-1.26%	-0.39%	+0.44%	+0.97%
Sharpe ratio	-4.45	-5.07	-4.81	-4.63	-3.89	-3.60	-3.35	-2.95
Volatility	3.56%	2.29%	2.64%	1.72%	1.33%	1.20%	1.04%	1.00%
Worst month	-	-1.05%	-1.05%	-1.05%	-1.05%	-1.05%	-1.05%	-1.05%
Best month	-	-0.02%	-0.02%	0.22%	0.34%	0.34%	0.34%	0.74%
Maximum loss	-1.07%	-3.89%	-2.57%	-4.48%	-4.48%	-4.48%	-4.48%	-

Germany

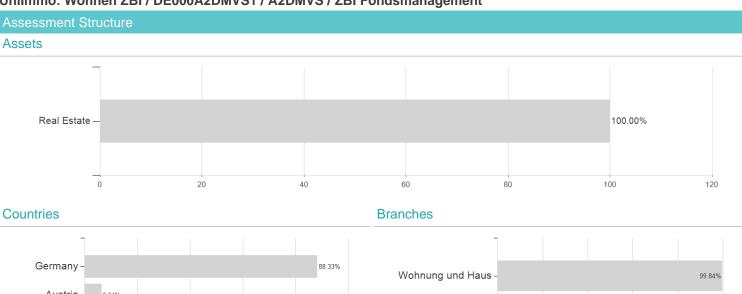
1 Important note on update status: The displayed date refers exclusively to the calculation of the NAV. 2 The Mountain-View Data Fund Rating calculates a computative ranking for funds using yield, volatility and trend data. For more information visit <u>MVD Funds Rating</u>

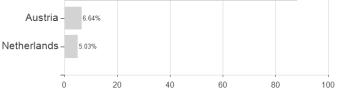
3 Displays the Ethical-Dynamical Ratio calculated according to standard criteria. The maximum value is 100. For more information visit EDA

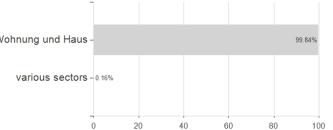
DISCLAIMER: The information on this page are for informational purposes only and should neither an offer to sell nor a solicitation for the purchase of the security or recommendation in favor of the security to be understood, baha GmbH assumes no liability despite thorough searches for the accuracy of the data. Funds data from: www.mountain-view.com. Fact Sheet created by: www.baha.com Created: 04/17/202-



## Unilmmo: Wohnen ZBI / DE000A2DMVS1 / A2DMVS / ZBI Fondsmanagement







baha WebStation