



Industrial Metals Champions Fund A / LI0382154354 / A2H81E / Accuro Fund Sol.

Last 04/23/20241	Region		Branch		Type of yield	Туре	
197.66 USD	Worldwide		AI Commodities		reinvestment	Alternative	Investm.
■ Industrial Metals Champions ■ Benchmark: IX AI - Commodit			Man Man	100% 90% 80% 70% 60% 40% 30% 20% 10% -10% -20%	Risk key figures SRI 1 Mountain-View Fund - Yearly Performa 2023 2022 2021 2020		5 6 7 EDA³ -1.19% -5.69% +21.55%
M				30%	2019		+10.61%
2020	2021	2022	2023 2024	-50%	2013		110.0170
	2021	2022			Other times		
Master data	O's als	Consider	Conditions	0.000/	Other figures		4 000 000 00
Fund type	Single Alternative Investm		Issue surcharge Planned administr. fee	3.00%	Minimum investmen	t USL	1,000,000.00
Category Sub category	All Commo		Deposit fees	0.00%	Savings plan UCITS / OGAW		Yes
Fund domicile	Liechten		Redemption charge	0.50%	Performance fee		0.00%
Tranch volume	(04/23/2024) USD 2.32		Ongoing charges	-	Redeployment fee		0.00%
Total volume	(* ',=-,=-', * == =:==	-	Dividends		Investment com	panv	
Launch date	4/3/	2018					curo Fund Sol.
KESt report funds		Yes				Hintergasse 19), 9490, Vaduz
Business year start	0	1.01.					Liechtenstein
Sustainability type		-				https://www.a	accuro-funds.li
Fund manager	Independent Capital Grou	p AG					
Performance	1M	61	M YTD 1Y		2Y 3Y	5Y	Since start
Performance	+3.71% -	+14.14	% -3.08% -6.23%	-16.1	5% -9.76%	+39.36%	+22.01%
Performance p.a.	-		6.23%	-8.4	4% -3.36%	+6.86%	+3.40%
Sharpe ratio	2.90	1.2	24 -0.69 -0.45	-0	.41 -0.25	0.10	-0.02
Volatility	18.74%	21.40	% 19.68% 22.45%	29.7	7% 29.04%	30.53%	29.09%
Worst month	-	-10.02	% -10.02% -10.02%	-25.2	6% -25.26%	-25.26%	-25.26%
Best month	-	11.11	% 11.11% 11.11%	25.0	6% 25.06%	25.06%	25.06%
Maximum loss	-5.19%	-15.12	% -11.85% -18.74%	-35.1	6% -42.87%	-51.20%	

Austria, Switzerland


¹ Important note on update status: The displayed date refers exclusively to the calculation of the NAV.
2 The Mountain-View Data Fund Rating calculates a computative ranking for funds using yield, volatility and trend data. For more information visit MVD Funds Rating
3 Displays the Ethical-Dynamical Ratio calculated according to standard criteria. The maximum value is 100. For more information visit EDA





Industrial Metals Champions Fund A / LI0382154354 / A2H81E / Accuro Fund Sol.

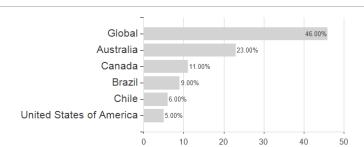




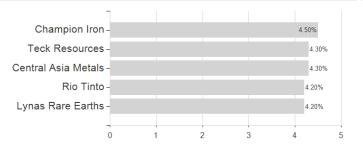
20

40

Countries



Largest positions



Branches

100

80

120

