



Ethik Mix Solide (IT) A / AT0000A192A7 / 0A192A / KEPLER-FONDS KAG

| Last 05/31/2024 ¹ | Region | | Branch | | | Type c | of yield | Туре | |
|--|----------------------------------|--------|----------------------------|--------|--|----------------------------|----------------------|----------|--|
| 107.40 EUR | Worldwide | | Mixed Fund/Focus Bonds | | | paying dividend Mixed Fund | | | |
| ■ Ethik Mix Solide (IT) A ■ Benchmark: IX NI Mischfonds | | | 1,25 | | 16% 14% 12% 10% 8% 6% 4% 2% 0% -2% -4% -6% -8% | SRI Mountai | n-View Fund Performa | Δ | 5 6 7 EDA ³ 85 +7.54% -14.00% +3.99% +0.10% +10.68% |
| Moster deta | 2021 | 2022 | Conditions | 2024 | | Othor | Egyroo | | |
| Master data Fund type | Sinal | o fund | Conditions Issue surcharge | | 3.00% | Other f | n investment | EI. | JR 500,000.00 |
| Category | Single fund Mixed Fund | | Planned administr. fee | 0.00% | | Savings plan | | | - |
| Sub category | Mixed Fund/Focus Bonds | | Deposit fees 0.00% | | · | | | Yes | |
| Fund domicile | Austria | | Redemption charge 0.00% | | Performance fee | | 0.00% | | |
| Tranch volume | (05/31/2024) EUR 8.40 mill. | | Ongoing charges | | - | Redeployment fee | | 0.00% | |
| Total volume | (05/31/2024) EUR 441.14 mill. | | Dividends | | Investr | ment comp | oany | | |
| Launch date | 10/1/2014 | | 15.06.2023 1.10 EU | | 1.10 EUR | | | KEPLER | -FONDS KAG |
| KESt report funds | Yes | | 15.06.2022 1.25 | | 1.25 EUR | Europaplatz 1a, 402 | | | 1a, 4020, Linz |
| Business year start | 01.04. | | 15.06.2021 1.2 | | 1.20 EUR | 3 | | Austria | |
| Sustainability type | Ethics/ecology | | 15.06.2020 1.20 E | | 1.20 EUR | | | https:// | www.kepler.at |
| Fund manager | Ing. Wahlmüller MSc, Mag. Sikora | | 17.06.2019 1.20 E | | 1.20 EUR | | | | |
| Performance | 1M | 6 | M YTD | 1Y | | 2Y | 3Y | 5Y | Since start |
| Performance | +0.46% | +4.94 | +1.35% | +6.70% | +1.3 | 9% | -3.67% | +2.23% | +14.59% |
| Performance p.a. | - | | | +6.68% | +0.6 | 9% | -1.24% | +0.44% | +1.52% |
| Sharpe ratio | 0.46 | 1. | 88 -0.14 | 0.71 | -C | .61 | -1.08 | -0.77 | -0.61 |
| Volatility | 3.76% | 3.38 | 3.39% | 4.07% | 5.1 | 2% | 4.66% | 4.37% | 3.72% |
| Worst month | - | -0.89 | 9% -0.89% | -1.14% | -5.4 | 1% | -5.41% | -6.26% | -6.26% |
| Best month | - | 3.55 | 5% 3.55% | 3.55% | 3.55% 4.2 | | 4.20% | 4.20% | 4.20% |
| Maximum loss | -0.75% | -1.54 | -1.54% | -3.25% | -9.2 | -9.23% -15.46 | | -15.46% | - |

Austria, Germany

¹ Important note on update status: The displayed date refers exclusively to the calculation of the NAV.
2 The Mountain-View Data Fund Rating calculates a computative ranking for funds using yield, volatility and trend data. For more information visit MVD Funds Rating
3 Displays the Ethical-Dynamical Ratio calculated according to standard criteria. The maximum value is 100. For more information visit EDA

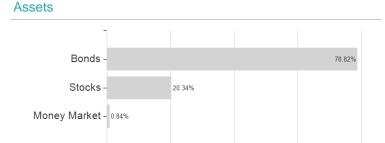


Ethik Mix Solide (IT) A / AT0000A192A7 / 0A192A / KEPLER-FONDS KAG

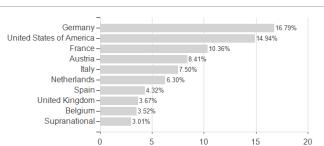
40

Currencies



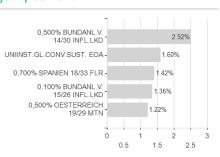


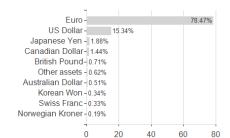
Countries



Branches

Largest positions





80

