



Wellington Strategic Eu.Eq.Fd.S EUR / IE00B6TYHG95 / A1JRCV / Wellington M.Fd.(IE)

Last 05/22/20241	Region		Branch			Type of yield	Type	
45.06 EUR	Europe		Mixed Sectors			reinvestment	Equity Fund	d
■ Wellington Strategic Eu.Eq.Fd.S ■ Benchmark: IX Aktien Europa EUR	2021	2022	2023	2024	80% 70% 60% 50% 40% 30% 20% 10% -10% -20%	Risk key figures SRI 1 Mountain-View Func A A A A Yearly Performa 2023 2022 2021 2020 2019	Δ	5 6 7 EDA³ 63 +16.66% -5.97% +23.84% +3.11% +27.33%
Master data			Conditions			Other figures		
Fund type	Sir	ngle fund	Issue surcharge		0.00%	Minimum investment	t USD	1,000,000.00
Category		Equity	Planned administr. fee		0.00%	Savings plan		-
Sub category	Mixed Sectors		Deposit fees	0.00%		UCITS / OGAW		Yes
Fund domicile	Ireland		Redemption charge	0.00%		Performance fee		0.00%
Tranch volume	(05/22/2024) EUR 1	,568.76 mill.	Ongoing charges		-	Redeployment fee		0.00%
Total volume		-	Dividends			Investment com		
Launch date	12	/15/2011						gton M.Fd.(IE)
KESt report funds	Yes					Cardinal Place, 8	0 Victoria Stree	t, SW1E 5JL, London
Business year start		01.01.					U	nited Kingdom
Sustainability type		-				http	s://www.welling	gtonfunds.com
Fund manager	Dirk Enderlein							
Performance	1M	6	M YTD	1Y		2Y 3Y	5Y	Since start
Performance	+5.43%	+22.12	+16.87%	+21.41%	+33.6	8% +41.13%	+81.31%	+350.62%
Performance p.a.	-			+21.35%	+15.6	2% +12.18%	+12.62%	+12.86%
Sharpe ratio	11.25	5.	93 5.67	1.86	0	.94 0.61	0.52	0.60
Volatility	7.68%	7.72	8.10%	9.45%	12.6	1% 13.66%	16.85%	15.14%
Worst month	-	0.30	0.30%	-4.26%	-6.8	9% -6.89%	-13.34%	-13.34%
Best month	-	5.11	% 5.11%	5.11%	7.9	0% 7.90%	14.85%	14.85%
Maximum loss	-0.68%	-2.83	-2.83%	-7.01%	-14.3	7% -18.19%	-34.61%	

Austria, Germany, Switzerland

¹ Important note on update status: The displayed date refers exclusively to the calculation of the NAV.
2 The Mountain-View Data Fund Rating calculates a computative ranking for funds using yield, volatility and trend data. For more information visit MVD Funds Rating


³ Displays the Ethical-Dynamical Ratio calculated according to standard criteria. The maximum value is 100. For more information visit EDA



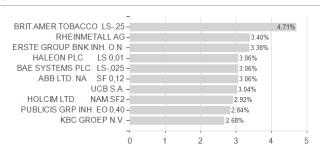


Wellington Strategic Eu.Eq.Fd.S EUR / IE00B6TYHG95 / A1JRCV / Wellington M.Fd.(IE)

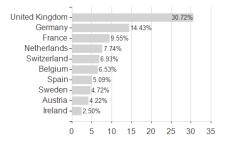
Assessment Structure



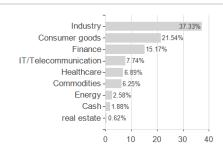
Largest positions



Countries Branches Currencies



20



100

