



## J.Henderson H.GI.Tech.Leaders F.A2 H / LU0892275776 / A1JDAH / Janus Henderson Inv.



Master data	
Fund type	Single fund
Category	Equity
Sub category	Sector Technology
Fund domicile	Luxembourg
Tranch volume	(06/20/2024) USD 34.38 mill.
Total volume	(05/29/2024) USD 4,254.44 mill.
Launch date	12/27/2013
KESt report funds	No
Business year start	01.07.
Sustainability type	-
Fund manager	Alison Porter, Graeme Clark, Richard Clode

2023	2024		
Conditions		Other figures	
Issue surcharge	5.00%	Minimum investment	CHF 2,500.00
Planned administr. fee	0.00%	Savings plan	-
Deposit fees	0.65%	UCITS / OGAW	Yes
Redemption charge	1.00%	Performance fee	10.00%
Ongoing charges	-	Redeployment fee	0.00%
Dividends		Investment company	

Janus Henderson Inv.

201 Bishopsgate, EC2M 3AE, London

United Kingdom

www.janushenderson.com/

Performance	1M	6M	YTD	1Y	2Y	3Y	5Y	Since start
Performance	+7.25%	+28.09%	+27.29%	+40.48%	+71.24%	+22.08%	+102.73%	+178.32%
Performance p.a.	-	-	-	+40.35%	+30.81%	+6.88%	+15.16%	+15.15%
Sharpe ratio	9.47	3.23	3.32	2.07	1.23	0.14	0.49	0.53
Volatility	13.79%	18.74%	19.31%	17.75%	22.13%	23.24%	23.24%	21.55%
Worst month	-	-3.20%	-3.20%	-5.09%	-12.78%	-12.78%	-12.78%	-12.78%
Best month	-	8.15%	8.15%	12.79%	12.79%	12.79%	12.79%	12.79%
Maximum loss	-2.69%	-7.74%	-7.74%	-12.25%	-24.53%	-43.29%	-43.29%	-

Austria, Germany, Switzerland

<sup>1</sup> Important note on update status: The displayed date refers exclusively to the calculation of the NAV.
2 The Mountain-View Data Fund Rating calculates a computative ranking for funds using yield, volatility and trend data. For more information visit MVD Funds Rating



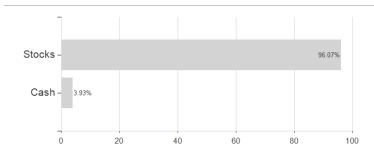
**Assets** 

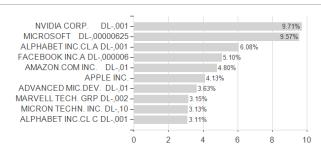


## J.Henderson H.GI.Tech.Leaders F.A2 H / LU0892275776 / A1JDAH / Janus Henderson Inv.

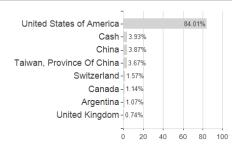
3 Displays the Ethical-Dynamical Ratio calculated according to standard criteria. The maximum value is 100. For more information visit EDA

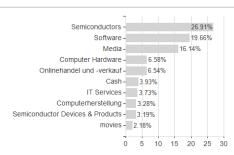






Countries **Branches** Currencies





Largest positions

