



F.Gl.Multi-Asset I.Fd.A EUR / LU0909060468 / A1T7V9 / Franklin Templeton


Last 06/21/2024 ¹	Region		Branch			Type of yield	Type	
8.49 EUR	Worldwide		Multi-asset			paying dividend	Mixed Fund	1
■ F.Gl.Multi-Asset I.Fd.A EUF ■ Benchmark: IX Mischfonds M	0.315	022	313	2024	20% 18% 16% 14% 12% 10% 8% 6% 4% 2% 0% -2% -4% -6% -8% -10%	Risk key figures SRI 1 Mountain-View Funds A A A A A Yearly Performan 2023 2022 2021 2020 2019	A	5 6 7 EDA ³ 73 +7.03% -10.31% +14.96% +0.78% +9.54%
Master data			Conditions			Other figures		
Fund type	Singl	le fund	Issue surcharge		5.75%	Minimum investment		USD 1,000.00
Category	Mixed	d Fund	Planned administr. fee		0.00%	Savings plan		-
Sub category	Multi-asset		Deposit fees 0.14%		UCITS / OGAW Yes		Yes	
Fund domicile	Luxembourg		Redemption charge 0.00%		Performance fee 0.0		0.00%	
Tranch volume	(05/31/2024) USD 2.92 mill.		Ongoing charges -		Redeployment fee 0.00%		0.00%	
Total volume	(05/31/2024) USD 134.9	1 mill.	Dividends			Investment comp	any	
Launch date	4/26/2013		03.07.2023 0.33 EUR		Franklin Templeton		•	
KESt report funds	Yes				0.31 EUR	Schottenring 16, 2.OG, 1010, Wien		
Business year start					0.32 EUR			Austria
Sustainability type			01.07.2020 0.33 EUR		https://www.franklintempleton.at			
Fund manager	Matthias Hoppe, Todd Br	righton	01.07.2019		0.45 EUR			
Performance	1M	6	M YTD	1Y		2Y 3Y	5Y	Since start
Performance	+0.59%	+4.17	7% +3.66%	+8.50%	+10.5	3% +6.70%	+18.41%	+30.79%
Performance p.a.	-			+8.48%	+5.1	3% +2.18%	+3.43%	+2.43%
Sharpe ratio	0.89	0.	91 0.79	0.88	0	.22 -0.21	-0.03	-0.17
Volatility	3.93%	5.35	5% 5.45%	5.45%	6.5	3% 7.32%	8.75%	7.51%
Worst month	-	-2.48	3% -2.48%	-2.48%	-5.2	3% -5.23%	-7.18%	-7.18%
Best month	-	4.07	7% 4.07%	4.07%	5.7	4% 5.74%	5.74%	5.74%
Maximum loss	-1.54%	-2.95	5% -2.95%	-4.74%	-8.7	8% -11.96%	-15.40%	

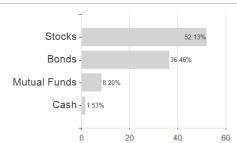
Austria, Germany, Switzerland

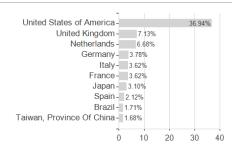
¹ Important note on update status: The displayed date refers exclusively to the calculation of the NAV.
2 The Mountain-View Data Fund Rating calculates a computative ranking for funds using yield, volatility and trend data. For more information visit MVD Funds Rating
3 Displays the Ethical-Dynamical Ratio calculated according to standard criteria. The maximum value is 100. For more information visit EDA

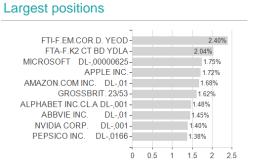


F.Gl.Multi-Asset I.Fd.A EUR / LU0909060468 / A1T7V9 / Franklin Templeton









Issuer Duration Currencies

