



-14.82%

Franklin Templeton Investment Funds Franklin Diversified Balanced Fund Klasse A (acc) EUR / LU1147470170 /

Last 06/20/20241	Region		Branch			Type of yield	Туре	
15.78 EUR	Worldwide	Worldwide		Multi-asset		reinvestment	Mixed Fund	
■-Franklin Templeton Invest	ment Funds Franklin-Diversific	alanced F	und Klasse A (acc) EUR		J 22%	Risk key figures		
-Benchmark: IX-Mischfonds N	Multiasset-EUR	WA			20%	SRI 1	2 3 4	5 6 7
	·····///	_71.4	· • · · · · · · · · · · · · · · · · · ·	fw	16%	Mountain-View Fund	ds Rating²	EDA ³
	M 1	1	MAN	No.	14%			78
		1	A.A.A.		10% y 8%	Yearly Performa	ınce	
	LN WAY	1, 1/	λ	A STATE OF THE STA	6% 4%	2023		+8.78%
MAN IN	Cal	M		, W	2% 0%	2022		-11.30%
14/	W		In The my the same of	M	-2%	2021		+14.14%
			M* "		-6%	2020		+3.94%
J					-8%	2019		+8.02%
2020	2021	2022	2023	2024	-12%			
Master data			Conditions	2021		Other figures		
Fund type	Sing	gle fund	Issue surcharge		5.75%	Minimum investmen	+	USD 1,000.00
Category		ed Fund	Planned administr. fee		0.00%	Savings plan		1,000.00
Sub category		Multi-asset		Deposit fees		UCITS / OGAW		Yes
Fund domicile	Luxe	Luxembourg				Performance fee		0.00%
Tranch volume	(05/31/2024) USD 69.21 mill.		Ongoing charges		-	Redeployment fee		0.00%
Total volume	(05/31/2024) USD 196.	38 mill.	Dividends			Investment com	pany	
Launch date	2/	13/2006					Frank	din Templetor
KESt report funds	Yes					School	tenring 16, 2.00	G, 1010, Wier
Business year start		01.07.						Austria
Sustainability type						htt	ps://www.frankl	intempleton.a
Fund manager	Matthias Hoppe, Dominik F Steph	Hoffmann, anie Chan						
Performance	1M	6	M YTD	1Y		2Y 3Y	5Y	Since star
Performance	+1.61%	+5.13		+9.74%	+13.1		+22.90%	+57.80%
Performance p.a.	-			+9.71%	+6.3	5% +2.58%	+4.21%	+2.52%
Sharpe ratio	4.01	1.	23 1.06	1.08	0	.41 -0.16	0.06	-0.10
Volatility	4.23%	5.54	1% 5.70%	5.59%	6.3	8% 7.13%	8.71%	7.30%
Worst month	-	-2.57	7% -2.57%	-2.57%	-4.7	3% -4.73%	-4.93%	-5.77%
Best month	-	4.42	2% 4.42%	4.42%	5.1	9% 5.19%	5.19%	6.82%

Maximum loss

Austria, Germany, Switzerland

-1.29%

-3.02%

-3.02%

-4.85%

-8.79%

-13.24%

¹ Important note on update status: The displayed date refers exclusively to the calculation of the NAV.
2 The Mountain-View Data Fund Rating calculates a computative ranking for funds using yield, volatility and trend data. For more information visit MVD Funds Rating
3 Displays the Ethical-Dynamical Ratio calculated according to standard criteria. The maximum value is 100. For more information visit EDA

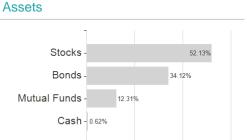




Franklin Templeton Investment Funds Franklin Diversified Balanced Fund Klasse A (acc) EUR / LU1147470170 /

Assessment Structure

0

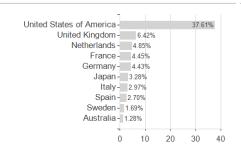


20

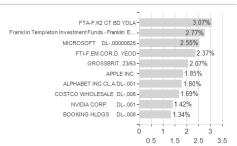
40

60

Countries



Largest positions



Issuer Duration Currencies

