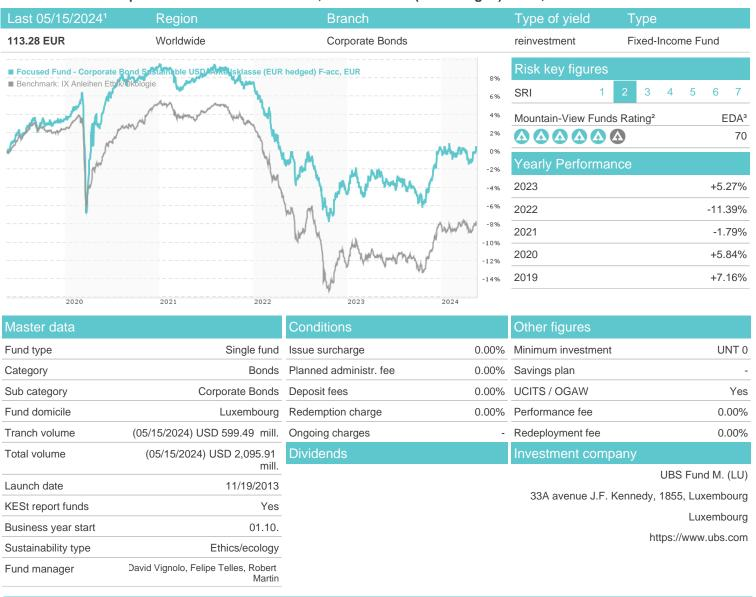




## Focused Fund - Corporate Bond Sustainable USD, Anteilsklasse (EUR hedged) F-acc, EUR / LU0985522944 / A1W877



| Performance      | 1M     | 6M     | YTD    | 1Y     | 2Y     | 3Y      | 5Y      | Since start |
|------------------|--------|--------|--------|--------|--------|---------|---------|-------------|
| Performance      | +1.54% | +4.39% | +0.11% | +3.16% | +1.44% | -6.83%  | +0.38%  | +13.28%     |
| Performance p.a. | -      | -      | -      | +3.15% | +0.72% | -2.33%  | +0.08%  | +1.20%      |
| Sharpe ratio     | 4.46   | 1.26   | -0.89  | -0.15  | -0.64  | -1.39   | -0.78   | -0.65       |
| Volatility       | 3.74%  | 4.15%  | 3.98%  | 4.33%  | 4.84%  | 4.43%   | 4.77%   | 4.04%       |
| Worst month      | -      | -1.40% | -1.40% | -1.54% | -3.67% | -3.67%  | -7.56%  | -7.56%      |
| Best month       | -      | 3.53%  | 2.64%  | 3.53%  | 3.53%  | 3.53%   | 5.44%   | 5.44%       |
| Maximum loss     | -0.37% | -2.16% | -2.16% | -3.54% | -7.58% | -15.61% | -15.66% | -           |

Austria, Germany, Switzerland

<sup>1</sup> Important note on update status: The displayed date refers exclusively to the calculation of the NAV.
2 The Mountain-View Data Fund Rating calculates a computative ranking for funds using yield, volatility and trend data. For more information visit MVD Funds Rating



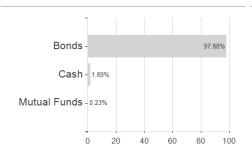


# Focused Fund - Corporate Bond Sustainable USD, Anteilsklasse (EUR hedged) F-acc, EUR / LU0985522944 / A1W877

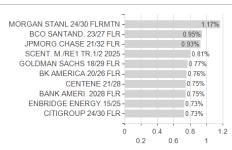
3 Displays the Ethical-Dynamical Ratio calculated according to standard criteria. The maximum value is 100. For more information visit EDA

#### Assessment Structure

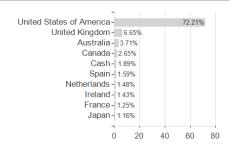




## Largest positions



### Countries



## Issuer Duration Currencies

