



# JPMorgan Funds - Asia Growth Fund D (acc) - USD / LU0169519195 / A0ETTU / JPMorgan AM (EU)

Last 09/24/2024 <sup>1</sup>	Region	Branch			Type of yield	Туре	
146.03 USD	Asia (excl. Japan)	Mixed Sectors			reinvestment	Equity Fund	1
■-JPMorgan Funds - Asia Grow ■-Benchmark: IX Aktien Asien oh	AIN CONTRACTOR OF THE PROPERTY	2023	2024	75% 70% 65% 60% 55% 50% 45% 40% 35% 30% 25% 10% 5% 10% -5% -10% -15% -20%	Risk key figures SRI 1  Mountain-View Fund A A A A A  Yearly Performate 2023 2022 2021 2020 2019	<b>A</b>	5 6 7  EDA <sup>3</sup> 80  -1.07%  -24.73%  -8.60%  +33.21%  +25.39%
Master data		Conditions			Other figures		
Fund type	Single fund			5.00%	Minimum investment		USD 5,000.00
Category	Equity			0.00%	Savings plan		-
Sub category	Mixed Sectors	Deposit fees		0.00%	UCITS / OGAW		Yes
Fund domicile	Luxembourg	Redemption charge		0.50%	Performance fee		0.00%
Tranch volume	(09/24/2024) USD 31.87 mill	Ongoing charges		-	Redeployment fee		0.00%
Total volume	(09/24/2024) USD 704.47 mill	Dividends			Investment comp	any	
Launch date	9/13/2013	_				JPMo	rgan AM (EU)
KESt report funds	No	_			PO	Box 275, 2012	, Luxembourg
Business year start	01.07	-					Luxembourg
Sustainability type		-			https://www.jpr	morganassetma	anagement.de
Fund manager	Joanna Kwok, Mark Davids				0)/		0:
Performance		6M YTD	1Y		2Y 3Y	5Y	Since start
Performance	+2.64% +7.8		+12.22%	+15.9		+9.52%	+46.03%
Performance p.a.	-		+12.22%	+7.6		+1.83%	+3.49%
Sharpe ratio	2.50	0.55	0.57	0	.25 -0.62	-0.08	0.00
Volatility	14.12% 16.6	15.64%	15.53%	17.2	9% 18.78%	20.53%	17.75%
Worst month	2.8	-6.00%	-6.00%	-12.5	1% -12.51%	-12.51%	-12.51%
Best month	- 5.7	5.75%	6.03%	19.6	8% 19.68%	19.68%	19.68%
Maximum loss	-4.13% -12.9	2% -12.92%	-12.92%	-18.2	3% -42.65%	-51.58%	-

Austria, Germany, Switzerland, United Kingdom, Luxembourg, Czech Republic


<sup>1</sup> Important note on update status: The displayed date refers exclusively to the calculation of the NAV.
2 The Mountain-View Data Fund Rating calculates a computative ranking for funds using yield, volatility and trend data. For more information visit MVD Funds Rating
3 Displays the Ethical-Dynamical Ratio calculated according to standard criteria. The maximum value is 100. For more information visit EDA



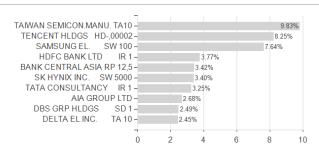


## JPMorgan Funds - Asia Growth Fund D (acc) - USD / LU0169519195 / A0ETTU / JPMorgan AM (EU)

#### Assessment Structure



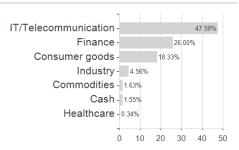
### Largest positions



Countries Branches Currencies



20



100

