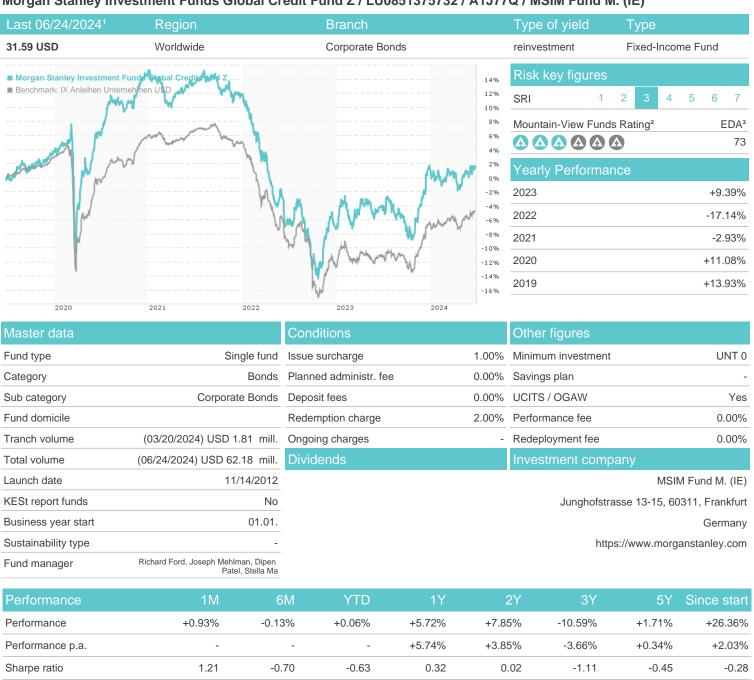




Morgan Stanley Investment Funds Global Credit Fund Z / LU0851375732 / A1J77Q / MSIM Fund M. (IE)



Performance	1M	6M	YTD	1Y	2Y	3Y	5Y	Since start
Performance	+0.93%	-0.13%	+0.06%	+5.72%	+7.85%	-10.59%	+1.71%	+26.36%
Performance p.a.	-	-	-	+5.74%	+3.85%	-3.66%	+0.34%	+2.03%
Sharpe ratio	1.21	-0.70	-0.63	0.32	0.02	-1.11	-0.45	-0.28
Volatility	6.45%	5.61%	5.67%	6.54%	7.16%	6.63%	7.50%	5.80%
Worst month	-	-2.10%	-2.10%	-2.52%	-6.23%	-6.23%	-8.62%	-8.62%
Best month	-	4.50%	4.50%	5.41%	5.41%	5.41%	5.82%	5.82%
Maximum loss	-1.11%	-3.44%	-3.01%	-6.30%	-11.56%	-25.59%	-25.63%	-

Austria, Germany, Switzerland, United Kingdom

¹ Important note on update status: The displayed date refers exclusively to the calculation of the NAV.

² The Mountain-View Data Fund Rating calculates a computative ranking for funds using yield, volatility and trend data. For more information visit MVD Funds Rating

³ Displays the Ethical-Dynamical Ratio calculated according to standard criteria. The maximum value is 100. For more information visit EDA

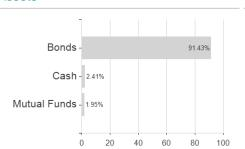




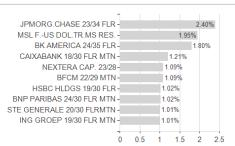
Morgan Stanley Investment Funds Global Credit Fund Z / LU0851375732 / A1J77Q / MSIM Fund M. (IE)

Assessment Structure

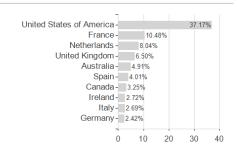




Largest positions



Countries



Issuer Duration Currencies

