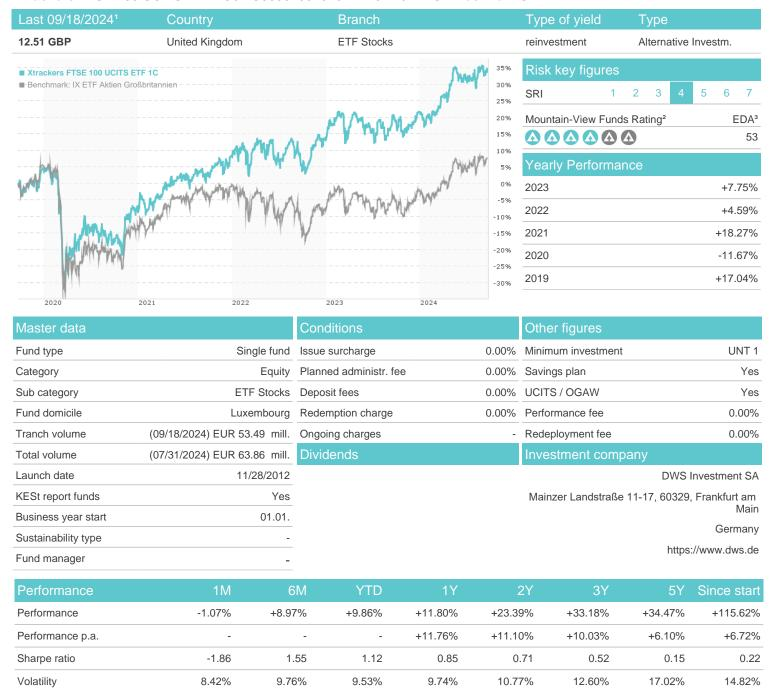




#### Xtrackers FTSE 100 UCITS ETF 1C / LU0838780707 / DBX0NF / DWS Investment SA



# Distribution permission

Worst month

Best month

Maximum loss

Austria, Germany, United Kingdom, Czech Republic

-2.33%

-1.42%

4.83%

-4.71%

-1.42%

4.83%

-4.71%

-3.70%

4.83%

-5.55%

-5.18%

7.11%

-7.83%

-5.54%

7.11%

-9.33%

-13.42%

12.66%

-34.19%

-13.42%

12.66%

<sup>1</sup> Important note on update status: The displayed date refers exclusively to the calculation of the NAV.
2 The Mountain-View Data Fund Rating calculates a computative ranking for funds using yield, volatility and trend data. For more information visit MVD Funds Rating

<sup>3</sup> Displays the Ethical-Dynamical Ratio calculated according to standard criteria. The maximum value is 100. For more information visit EDA



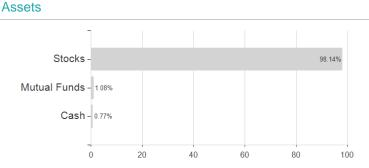


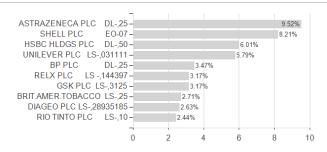
## Xtrackers FTSE 100 UCITS ETF 1C / LU0838780707 / DBX0NF / DWS Investment SA

#### Assessment Structure



### Largest positions





Countries Branches Currencies

