



iShares Global Corp Bond UCITS ETF USD (Dist) / IE00B7J7TB45 / A1J0YD / BlackRock AM (IE)

| Last 06/20/20241 | Region | | Branch | | | Type of yield | Туре | |
|---|----------------------|------------------------------------|-------------------------|---------------------------------|---|--|----------------|---|
| 86.92 USD | Worldwide | Worldwide ETF | | | | paying dividend Alternative Investm. | | Investm. |
| ■ iShares Global Corp Bond UC ■ Benchmark: IX ETF Unternehm | nensanleihen | 2022 | 1,3058 | 1,670 | 12% 10% 8% 6% 4% 2% 0% -2% -4% -6% -10% -12% -14% | Risk key figures SRI 1 Mountain-View Fund A A A A Yearly Performa 2023 2022 2021 2020 2019 | Δ | 5 6 7 EDA ³ 67 +9.61% -16.69% -3.30% +10.01% +11.38% |
| Master data | | | Conditions | | | Other figures | | |
| Fund type | Sing | le fund | Issue surcharge | | 0.00% | Minimum investment | | UNT 1 |
| Category | Bonds | | Planned administr. fee | d administr. fee 0.00% | | Savings plan | | Yes |
| Sub category | ETF Bonds | | Deposit fees (| | 0.00% | UCITS / OGAW | Yes | |
| Fund domicile | Ireland | | Redemption charge 0.00% | | 0.00% | Performance fee | | 0.00% |
| Tranch volume | (06/20/2024) USD 1,2 | (06/20/2024) USD 1,275.93 mill. | | Ongoing charges | | Redeployment fee | | 0.00% |
| Total volume | (06/20/2024) USD 3,9 | (06/20/2024) USD 3,988.63 mill. | | Dividends 14.03.2024 1.68 US | | Investment comp | | kRock AM (IE) |
| Launch date | 9/2 | 9/24/2012 | | 14.09.2023 1.57 USE | | 12 Throgmorton Avenue, EC2N 2DL, Lond | | N 2DL, London |
| KESt report funds | | Yes | | 16.03.2023 | | | United Kingdom | |
| Business year start | 29.02. | | 15.09.2022 | | 1.13 USD | | https://www. | blackrock.com |
| Sustainability type | | | 17.03.2022 | | 1.07 USD | | | |
| Fund manager Performance | BlackRock Asset Mana | gement Ireland6 | M YTD | 1Y | | 2Y 3Y | 5Y | Since start |
| Performance | +0.60% | +0.02 | 2% -0.49% | +5.16% | +8.0 | 9% -10.38% | +0.09% | +21.05% |
| Performance p.a. | - | | | +5.15% | +3.9 | 7% -3.59% | +0.02% | +1.64% |
| Sharpe ratio | 0.63 | -0. | 66 -0.85 | 0.23 | 0 | .04 -1.06 | -0.57 | -0.38 |
| Volatility | 5.68% | 5.57 | 7% 5.57% | 6.35% | 7.2 | 3% 6.87% | 6.52% | 5.52% |
| Worst month | - | -2.29 | 9% -2.29% | -2.69% | -5.4 | 8% -5.84% | -7.44% | -7.44% |
| Best month | - | 4.21 | 1% 4.21% | 5.74% | 5.7 | 4% 5.74% | 5.74% | 5.74% |
| Maximum loss | -1.17% | -3.81 | 1% -3.13% | -6.15% | -11.6 | 3% -24.87% | -25.09% | - |

Austria, Germany, United Kingdom

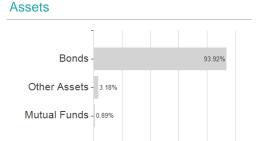
¹ Important note on update status: The displayed date refers exclusively to the calculation of the NAV.
2 The Mountain-View Data Fund Rating calculates a computative ranking for funds using yield, volatility and trend data. For more information visit MVD Funds Rating
3 Displays the Ethical-Dynamical Ratio calculated according to standard criteria. The maximum value is 100. For more information visit EDA





iShares Global Corp Bond UCITS ETF USD (Dist) / IE00B7J7TB45 / A1J0YD / BlackRock AM (IE)






40

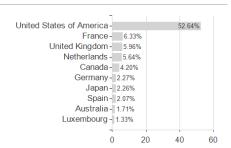
80

100





Countries



Issuer Duration Currencies

