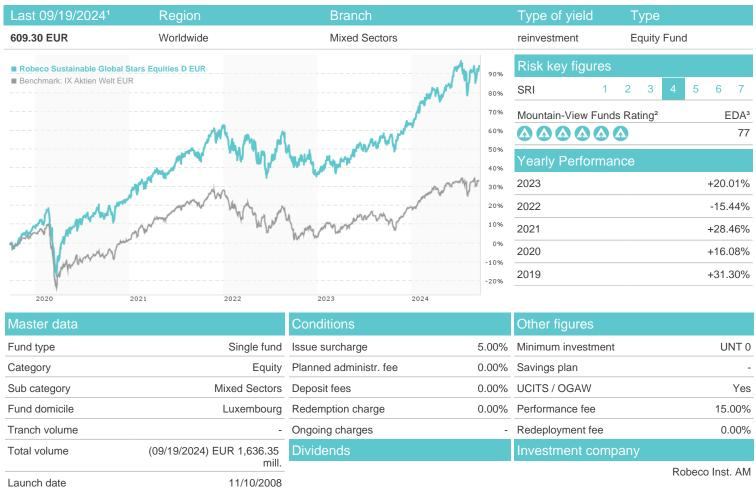




## Robeco Sustainable Global Stars Equities D EUR / LU0387754996 / A0YFGU / Robeco Inst. AM



Robeco Inst. AM Weena 850, 3014, Rotterdam Netherlands

https://www.robeco.com

Performance	1M	6M	YTD	1Y	2Y	3Y	5Y	Since start
Performance	+1.04%	+7.65%	+18.60%	+24.36%	+32.52%	+33.56%	+94.25%	+509.30%
Performance p.a.	-	-	-	+24.29%	+15.10%	+10.13%	+14.19%	+12.06%
Sharpe ratio	0.74	0.95	1.89	1.75	0.90	0.45	0.62	0.51
Volatility	12.76%	13.01%	12.45%	11.97%	12.98%	14.86%	17.43%	16.79%
Worst month	-	-2.53%	-2.53%	-2.53%	-8.71%	-8.71%	-10.01%	-10.21%
Best month	-	5.56%	5.56%	5.56%	5.56%	10.17%	13.18%	18.53%
Maximum loss	-4.60%	-9.25%	-9.25%	-9.25%	-9.25%	-17.16%	-30.31%	-

## Distribution permission

KESt report funds

Business year start

Sustainability type

Fund manager

Austria, Germany, Switzerland, United Kingdom, Luxembourg, Czech Republic

No

01.01.

Ethics/ecology

Michiel Plakman, Chris Berkouwer, Oliver

<sup>1</sup> Important note on update status: The displayed date refers exclusively to the calculation of the NAV.

<sup>1</sup> important note on update status: The displayed date refers exclusively to the calculation of the NAV.

2 The Mountain-View Data Fund Rating calculates a computative ranking for funds using yield, volatility and trend data. For more information visit MVD Funds Rating





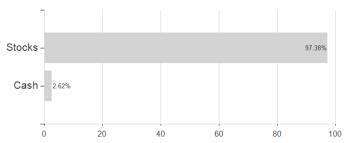
## Robeco Sustainable Global Stars Equities D EUR / LU0387754996 / A0YFGU / Robeco Inst. AM

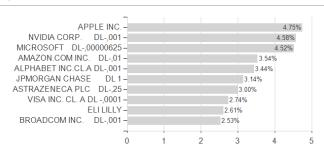
3 Displays the Ethical-Dynamical Ratio calculated according to standard criteria. The maximum value is 100. For more information visit EDA





## Largest positions





Countries Branches Currencies

