



Berenberg EM Local Bonds - Anteilklasse I D / DE000A1JUU20 / A1JUU2 / Universal-Investment

Last 06/04/2024 ¹	Region	Branch		Type of yield	Туре	
80.83 EUR	Worldwide	Bonds: Mixed		paying dividend	Fixed-Income Fund	
■ Berenberg EMLocal Bonds ■ Benchmark: J.W. Anleihen gemi	- Anteilklasse I D ischt 3.18	2023	9% 8% 7% 6% 5% 6% 1% 1% 1% 1% 1% 1% 1% 1% 1% 1% 1% 1% 1%	Risk key figures SRI 1 Mountain-View Funds A A A A A Yearly Performan 2023 2022 2021 2020 2019	75	
Master data		Conditions		Other figures		
Fund type	Single fund	Issue surcharge	5.00%	Minimum investment	EUR 500,000.00	
Category	Bonds	Planned administr. fee	0.00%	Savings plan	<u>-</u>	
Sub category	Bonds: Mixed	Deposit fees	0.05%	UCITS / OGAW	Yes	
Fund domicile	Germany	Redemption charge	0.00%	Performance fee 0.0		
Tranch volume	(06/04/2024) EUR 52.42 mill.					
Total volume	(06/04/2024) EUR 108.42 mill.	Dividends		Investment compa	any	
Launch date	5/11/2012	15.03.2024	3.53 EUR	Universal-Investment		
KESt report funds	Yes	15.02.2023	2.81 EUR	Theodor-Heuss-Allee 70, 60486, Frankfurt a		
Business year start	01.01.	15.02.2022	3.18 EUR	_	Main Germany	
Sustainability type	-	15.02.2021 3.22 EUR 17.02.2020 4.25 EUR			•	
Fund manager	Robert Reichle			https://www.universal-investment.com		
Performance	1M	6M YTD	1Y	2Y 3Y	5Y Since start	
Performance	-1.67% -2.1	0% -3.39%	+0.09% -0.0	3% -1.23%	+3.61% +18.39%	
Performance p.a.	-		+0.09% -0.0	-0.41%	+0.71% +1.41%	

Performance	1M	6M	YTD	1Y	2Y	3Y	5Y	Since start
Performance	-1.67%	-2.10%	-3.39%	+0.09%	-0.03%	-1.23%	+3.61%	+18.39%
Performance p.a.	-	-	-	+0.09%	-0.01%	-0.41%	+0.71%	+1.41%
Sharpe ratio	-5.18	-1.38	-1.97	-0.62	-0.61	-0.71	-0.53	-0.39
Volatility	4.41%	5.76%	5.90%	5.93%	6.17%	5.94%	5.79%	6.04%
Worst month	-	-1.96%	-1.96%	-1.96%	-3.11%	-3.11%	-5.07%	-5.48%
Best month	-	2.35%	2.35%	2.35%	3.26%	3.26%	3.59%	6.43%
Maximum loss	-2.52%	-3.95%	-3.95%	-3.95%	-7.60%	-7.60%	-9.97%	-

Germany

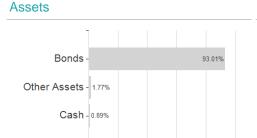
¹ Important note on update status: The displayed date refers exclusively to the calculation of the NAV.
2 The Mountain-View Data Fund Rating calculates a computative ranking for funds using yield, volatility and trend data. For more information visit MVD Funds Rating
3 Displays the Ethical-Dynamical Ratio calculated according to standard criteria. The maximum value is 100. For more information visit EDA






Berenberg EM Local Bonds - Anteilklasse I D / DE000A1JUU20 / A1JUU2 / Universal-Investment

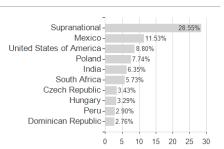
Assessment Structure



Largest positions



Countries



Issuer Duration Currencies

80

100

