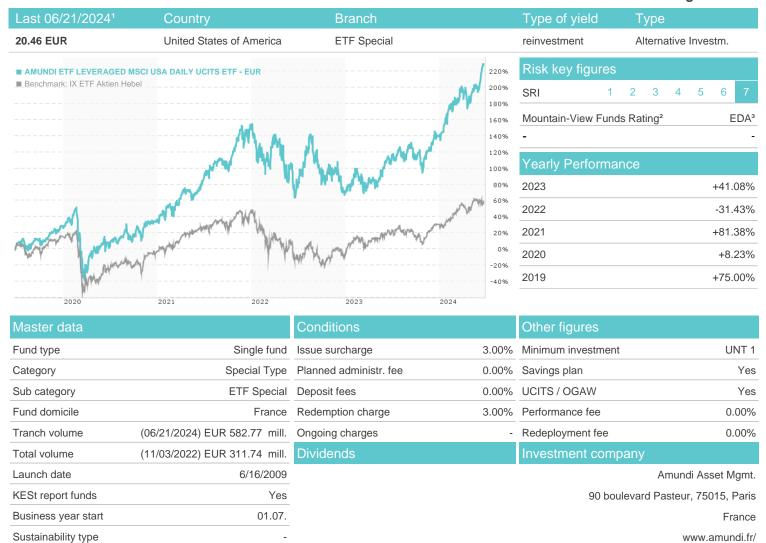




## AMUNDI ETF LEVERAGED MSCI USA DAILY UCITS ETF - EUR / FR0010755611 / A0X8ZS / Amundi Asset Mgmt.



Performance	1M	6M	YTD	1Y	2Y	3Y	5Y	Since start
Performance	+8.17%	+36.36%	+36.59%	+58.83%	+91.71%	+81.31%	+217.54%	+4822.88%
Performance p.a.	-	-	-	+58.63%	+38.40%	+21.92%	+25.97%	+29.61%
Sharpe ratio	9.51	3.80	4.10	2.39	1.09	0.53	0.53	0.73
Volatility	15.59%	21.70%	22.16%	23.06%	31.93%	34.42%	42.39%	35.48%
Worst month	-	-6.84%	-6.84%	-6.84%	-18.01%	-18.01%	-29.34%	-29.34%
Best month	-	11.20%	11.20%	11.70%	25.12%	25.12%	26.73%	26.73%
Maximum loss	-3.14%	-8.94%	-8.94%	-15.83%	-31.01%	-35.62%	-59.40%	-

#### Dietribution permission

Germany

Fund manager

<sup>1</sup> Important note on update status: The displayed date refers exclusively to the calculation of the NAV.

<sup>2</sup> The Mountain-View Data Fund Rating calculates a computative ranking for funds using yield, volatility and trend data. For more information visit MVD Funds Rating

<sup>3</sup> Displays the Ethical-Dynamical Ratio calculated according to standard criteria. The maximum value is 100. For more information visit EDA



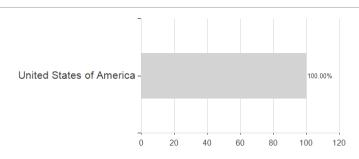



# AMUNDI ETF LEVERAGED MSCI USA DAILY UCITS ETF - EUR / FR0010755611 / A0X8ZS / Amundi Asset Mgmt.

#### Assessment Structure



# Largest positions





### Currencies Branches

