



JPM Emerging Markets Investment Grade Bond D (acc) - EUR (hedged) / LU0562246966 / A1C9QW / JPMorgan AM

Last 05/31/20241	Region		Branch			Type of yield	Туре	
84.36 EUR	Emerging Markets		Bonds: Mixed			reinvestment	Fixed-Incor	me Fund
■ JPM-Emerging Markets Inv ■ Benchmark: IX Anleihen ger	pstmerk Guile Bond D (acc) - EUR	(hedged)			10% 8% 6% 4% 2% 0% -2% -4% -6% -8% -10% -12% -14% -16% -18%	Risk key figures SRI 1 Mountain-View Funds A A A A A Yearly Performan 2023 2022 2021 2020 2019	Δ	5 6 7 EDA ⁴ 78 +3.12% -18.57% -3.06% +6.56% +10.31%
2020	2021 2	2022	2023	2024	10,0			
Master data		(Conditions			Other figures		
Fund type	Single	e fund I	Issue surcharge		3.00%	Minimum investment		USD 5,000.00
Category	Е	Bonds F	Planned administr. fee		0.00%	Savings plan		
Sub category	Bonds: Mixed		Deposit fees	0.00%		UCITS / OGAW		Yes
Fund domicile	Luxembourg		Redemption charge	0.50%		Performance fee	0.00%	
Tranch volume	(05/31/2024) USD 15.06 mill.		Ongoing charges		-	Redeployment fee		0.00%
Total volume	(05/31/2024) USD 469.08	3 mill.	Dividends			Investment comp	any	
Launch date	11/29	/2010					JPMo	organ AM (EU
KESt report funds	Yes					PO	Box 275, 2012	2, Luxembourç
Business year start	(01.07.						Luxembourg
Sustainability type						https://www.jpn	norganassetm	anagement.de
Fund manager	Pierre-Yves Bareau, Scott McKe B	e, Emil Babayev						
Performance	1M	6N	// YTD	1Y		2Y 3Y	5Y	Since star
Performance	+1.47%	+2.78%	% -1.18%	+1.32%	-3.5	1% -16.96%	-10.61%	+10.36%
Performance p.a.	-			+1.32%	-1.7	7% -6.00%	-2.22%	+0.73%
Sharpe ratio	4.24	0.40	6 -1.81	-0.58	-1	.06 -1.92	-1.02	-0.6
Volatility	3.52%	4.05%	% 3.67%	4.27%	5.2	4% 5.11%	5.87%	4.74%
Worst month	-	-2.14%	% -2.14%	-2.43%	-6.0	7% -6.07%	-8.27%	-8.27%
Best month	-	4.33%	% 4.01%	4.33%	5.9	7% 5.97%	5.97%	5.97%
Maximum loss	-0.79%	-2.92%	% -2.85%	-7.04%	-12.4	6% -26.14%	-27.06%	

Austria, Germany, Switzerland, United Kingdom

¹ Important note on update status: The displayed date refers exclusively to the calculation of the NAV.
2 The Mountain-View Data Fund Rating calculates a computative ranking for funds using yield, volatility and trend data. For more information visit MVD Funds Rating
3 Displays the Ethical-Dynamical Ratio calculated according to standard criteria. The maximum value is 100. For more information visit EDA

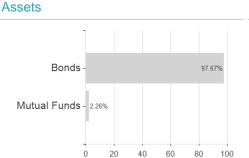





JPM Emerging Markets Investment Grade Bond D (acc) - EUR (hedged) / LU0562246966 / A1C9QW / JPMorgan AM

Assessment Structure

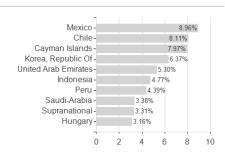
Assessment Structure



Largest positions



Countries



Issuer Duration Currencies

