



T.Rowe Price Funds SICAV European Equity Fund A / LU0285830955 / A0M1XN / T.Rowe Price M. (LU)

Last 05/15/2024 ¹	Region		Branch			Type of yield	Туре	
20.09 EUR	Europe		Mixed Sectors			reinvestment	Equity Fund	t
■ T.Rowe Price Funds SICAV Eu Benchmark: IX Aktien Europa El 2020	UR	222	2023	2024	45% 40% 35% 30% 25% 20% 15% 0% -5% -10% -25%	Risk key figures SRI 1 Mountain-View Funds A A A A A Yearly Performan 2023 2022 2021 2020 2019	A	5 6 7 EDA ³ 74 +13.47% -17.18% +22.50% +1.81% +28.22%
Master data			Conditions			Other figures		
Fund type	Single f		Issue surcharge		5.00%	Minimum investment		EUR 1,000.00
Category			Planned administr. fee		0.00%	Savings plan		-
Sub category	Mixed Sec	tors	Deposit fees		0.02%	UCITS / OGAW		Yes
Fund domicile	Luxembo	urg	Redemption charge		0.00%	Performance fee		0.00%
Tranch volume	(05/15/2024) EUR 10.23	nill.	Ongoing charges		-	Redeployment fee		0.00%
Total volume	(05/15/2024) EUR 92.23	nill.	Dividends			Investment comp	any	
Launch date	5/3/2	007					T.Rowe	Price M. (LU)
KESt report funds		Yes				100 East Pratt	Street, MD 212	202, Baltimore
Business year start	01	.01.					United Sta	tes of America
Sustainability type		-					https://www.ti	oweprice.com
Fund manager	Tobias Mue							
Performance	1M	61	M YTD	1Y		2Y 3Y	5Y	Since start
Performance	+3.93% +	16.739	% +10.93%	+12.49%	+23.7	1% +15.93%	+47.07%	+100.90%
Performance p.a.	-			+12.45%	+11.2	2% +5.05%	+8.01%	+4.18%
Sharpe ratio	4.54	3.6	52 2.91	0.80	0	.53 0.08	0.26	0.02
Volatility	12.35%	9.079	% 9.91%	10.87%	13.9	0% 15.08%	16.30%	17.64%
Worst month	-	-0.979	% -0.97%	-4.45%	-9.8	2% -9.82%	-12.54%	-16.43%
Best month	-	7.179	% 4.09%	7.17%	9.5	1% 9.51%	10.98%	17.76%
Maximum loss	-2.48%	-3.539	% -3.28%	-10.57%	-15.9	9% -27.75%	-32.03%	-

Austria, Germany, Switzerland, Luxembourg


¹ Important note on update status: The displayed date refers exclusively to the calculation of the NAV.
2 The Mountain-View Data Fund Rating calculates a computative ranking for funds using yield, volatility and trend data. For more information visit MVD Funds Rating
3 Displays the Ethical-Dynamical Ratio calculated according to standard criteria. The maximum value is 100. For more information visit EDA






T.Rowe Price Funds SICAV European Equity Fund A / LU0285830955 / A0M1XN / T.Rowe Price M. (LU)

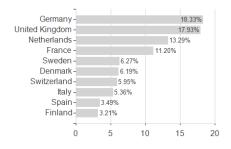
Assessment Structure



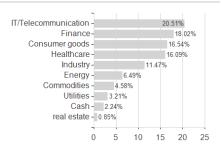
Largest positions



Countries Branches Currencies



20



100

