



# DUI Wertefinder - Anteilklasse I / DE000A0NEBA1 / A0NEBA / Universal-Investment

Last 06/24/2024 <sup>1</sup>	Region		Branch			Type of yield	Туре	
77.87 EUR	Worldwide	Vorldwide		Mixed fund/flexible			paying dividend Mixed Fund	
■ DUI Wertefinder - Anteilklasse ■ Benchmark: IX Mischfonds flexib	el EUR	2022	2023	2024	42.5% 40.0% 37.5% 30.0% 32.5% 30.0% 27.5% 25.0% 22.5% 20.0% 17.5% 15.0% 12.5% 0.0% 2.5% 0.0% 2.5% 0.0% 17.5%	Risk key figures  SRI 1  Mountain-View Funds  A A A A A  Yearly Performar  2023  2022  2021  2020  2019	<b>A</b>	5 6 7  EDA <sup>3</sup> 83  +13.40% -9.19% +13.53% +11.03% +21.75%
Master data			Conditions			Other figures		
Fund type	Single fund		Issue surcharge		5.00%	Minimum investment		EUR 0.00
Category	Mixed Fund		Planned administr. fee		0.00%	Savings plan		Yes
Sub category	Mixed fund/flexible		Deposit fees 0.05		0.05%	UCITS / OGAW		Yes
Fund domicile	Germany		Redemption charge 0.000		0.00%	Performance fee		10.00%
Tranch volume	(06/21/2024) EUR 104.87 mill.		Ongoing charges -			Redeployment fee 0.00%		
Total volume	(06/21/2024) EUR 238.9	99 mill.	Dividends			Investment comp	any	
Launch date	3/1	3/2008	15.02.2024		2.00 EUR		Univers	sal-Investment
KESt report funds		Yes	15.02.2023		1.90 EUR	Theodor-Heuss-Allee 70, 60486, Franki		
Business year start		01.01.	15.02.2022		1.80 EUR			Main
Sustainability type	-		15.02.2021		1.65 EUR	https://www.universal-investme		Germany
Fund manager			17.02.2020		1.59 EUR	mups.//www.universai-inve		vesiment.com
Performance	1M	6	M YTD	1Y		2Y 3Y	5Y	Since start
Performance	-2.91%	-5.91	% -5.41%	-0.50%	+3.8	4% +1.73%	+32.60%	+91.13%
Performance p.a.	-			-0.50%	+1.9	0% +0.57%	+5.80%	+4.06%
Sharpe ratio	-5.09	-1.5	91 -1.80	-0.45	-0	.17 -0.29	0.17	0.04
Volatility	6.49%	8.05	% 8.17%	9.24%	10.7	7% 10.70%	12.14%	9.44%
Worst month	-	-3.31	% -3.31%	-5.19%	-8.9	9% -8.99%	-10.32%	-10.32%
Best month	-	5.69	% 5.69%	7.04%	7.0	9% 7.09%	10.02%	10.02%
Maximum loss	-3.51%	-6.11		-10.43%	-13.1		-22.63%	

Germany

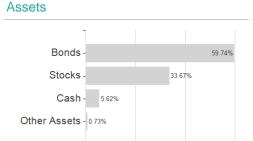
<sup>1</sup> Important note on update status: The displayed date refers exclusively to the calculation of the NAV.
2 The Mountain-View Data Fund Rating calculates a computative ranking for funds using yield, volatility and trend data. For more information visit MVD Funds Rating
3 Displays the Ethical-Dynamical Ratio calculated according to standard criteria. The maximum value is 100. For more information visit EDA





## DUI Wertefinder - Anteilklasse I / DE000A0NEBA1 / A0NEBA / Universal-Investment

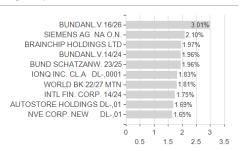
#### Assessment Structure



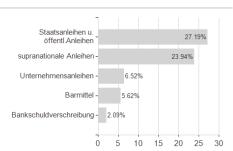




# Largest positions

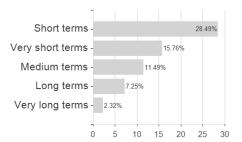


### Issuer





60



## Currencies

