



GS&P Fonds-Schwellenländer I EUR / LU0273373760 / A0LHKG / GS&P KAG

Last 09/26/2024 ¹	Region		Branch		Type of yield	Туре	
1046.60 EUR	Emerging Markets		Mixed Sectors		paying dividend	Equity Fund	i
■ GS&P Fonds-Schwellenländer ■ Benchmark: IX Aktien Emerging	A A A A	Mary.	2023 2024	16% 14% 12% 10% 8% 6% 4% -2% -2% -4% -10% -118% -16% -18% -20% -24% -26%	Risk key figures SRI 1 Mountain-View Funds A A A A A Yearly Performan 2023 2022 2021 2020 2019	9	5 6 7 EDA ³ 83 +9.11% -16.30% +9.09% -9.74% +17.72%
Master data			Conditions		Other figures		
Fund type	Single	fund	Issue surcharge	3.00%	Minimum investment		UNT 0
Category	Ec	quity	Planned administr. fee	0.00%	Savings plan		-
Sub category	Mixed Sectors		Deposit fees 0.05%		UCITS / OGAW		Yes
Fund domicile	Luxembourg		Redemption charge 0.00%				0.00%
Tranch volume	(09/26/2024) EUR 0.037 mill.		Ongoing charges -		Redeployment fee		0.00%
Total volume	(09/26/2024) EUR 8.26	mill.	Dividends		Investment compa	any	
Launch date	11/16/2	2006	24.04.2020 5.00	0 EUR			GS&P KAG
KESt report funds	Yes		18.04.2019 10.00 EUF		7, Op Flohr, 6726, Grevenmache		Brevenmacher
Business year start			20.04.2018 21.33 EUR				Luxembourg
Sustainability type				3 EUR		https://www	.gsp-kag.com
Fund manager	GS&P Kapitalanlagegesells	chaft S.A.	15.04.2016 46.38	8 EUR			
Performance	1M	6	M YTD 1Y	2	2Y 3Y	5Y	Since start
Performance	-0.45%	+3.13	% +7.74% +7.53%	+20.24	4% -2.06%	+5.94%	-4.95%
Performance p.a.	-		- +7.51%	+9.64	4% -0.69%	+1.16%	-0.30%
Sharpe ratio	-0.63	0.2	24 0.59 0.34	0.	.46 -0.28	-0.14	-0.22
Volatility	13.53%	12.33	% 12.36% 11.96%	13.48	3% 14.62%	15.81%	16.62%
Worst month	-	-2.10	% -2.10% -2.10%	-9.18	3% -9.18%	-17.62%	-19.52%
Best month	-	2.61	% 3.87% 3.87%	10.37	7% 10.37%	11.36%	20.04%

Austria, Germany, Switzerland, Czech Republic


¹ Important note on update status: The displayed date refers exclusively to the calculation of the NAV.
2 The Mountain-View Data Fund Rating calculates a computative ranking for funds using yield, volatility and trend data. For more information visit MVD Funds Rating
3 Displays the Ethical-Dynamical Ratio calculated according to standard criteria. The maximum value is 100. For more information visit EDA



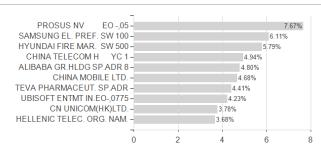


GS&P Fonds-Schwellenländer I EUR / LU0273373760 / A0LHKG / GS&P KAG

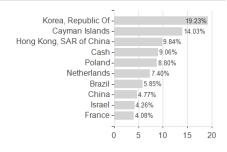
Assessment Structure



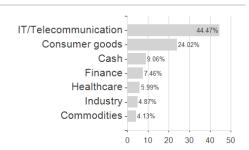
Largest positions



Countries Branches Currencies



20



100

