



## ClassicBond A / AT0000497672 / 049767 / Sparkasse OÖ KAG

Last 05/31/2024 <sup>1</sup>	Region		Branch			Type of yield	Туре		
92.92 EUR	Euroland	Euroland Government Bon				paying dividend Fixed-Income Fund			
■ ClassicBond A ■ Bell Limark: IX At leihen Straten EUP					6% 4% 2% 0%	Risk key figures SRI 1  Mountain-View Fund  A A A A A  Yearly Performa	Δ	5 6 7  EDA <sup>3</sup> 83	
			M		-6%	2023		+7.32%	
			\ <i>M</i> \	A	-8%	2022		-17.07%	
			V' ()	/W/	-12%	2021		-3.81%	
			A A ANY	North N	-14%	2020		+3.03%	
			A A ANAMA	A A A	-16%	2019		+4.97%	
2020	2021	2022	2023	2024	-18%				
Master data			Conditions			Other figures			
Fund type	Sing	gle fund	Issue surcharge		2.50%	Minimum investment	:	UNT 0	
Category	Bonds		Planned administr. fee	0.00%		Savings plan	-		
Sub category	Government Bonds		Deposit fees 0.00%		UCITS / OGAW	CITS / OGAW			
Fund domicile	Austria		Redemption charge 0.00%		0.00%	Performance fee 0		0.00%	
Tranch volume	(05/31/2024) EUR 2.80 mill.		Ongoing charges				0.00%		
Total volume	(05/31/2024) EUR 60.3	33 mill.	Dividends			Investment comp	oany		
Launch date	10/3/2005				1.00 EUR		Spark	asse OÖ KAG	
KESt report funds			01.12.2022		1.00 EUR		Landstraße	55, 4020, Linz	
Business year start					1.00 EUR			Austria	
Sustainability type	Sparkasse Oberösterreich KAG				1.00 EUR		https://v	ww.s-fonds.at	
Fund manager	Sparkasse Oberosterrei	Ch KAG	02.12.2019	(	0.70 EUR	-			
Performance	1M	6	M YTD	1Y		2Y 3Y	5Y	Since start	
Performance	-0.40%	+1.74	-2.02%	+3.51%	-3.1	2% -13.28%	-11.44%	+32.40%	
Performance p.a.	-			+3.50%	-1.5	7% -4.63%	-2.40%	+1.51%	
Sharpe ratio	-1.83	-0.	05 -1.84	-0.06	-0	.80 -1.36	-1.15	-0.57	
Volatility	4.57%	5.03	3% 4.70%	5.08%	6.7	4% 6.19%	5.41%	4.02%	
Worst month	-	-1.40	9% -1.40%	-2.43%	-4.3	7% -4.37%	-4.37%	-4.37%	
Best month	-	3.85	5% 3.85%	3.85%	3.8	5% 3.85%	3.85%	3.85%	
Maximum loss	-1.16%	-2.85	5% -1.96%	-3.37%	-10.1	4% -20.58%	-21.49%	-	

Austria

<sup>1</sup> Important note on update status: The displayed date refers exclusively to the calculation of the NAV.
2 The Mountain-View Data Fund Rating calculates a computative ranking for funds using yield, volatility and trend data. For more information visit MVD Funds Rating
3 Displays the Ethical-Dynamical Ratio calculated according to standard criteria. The maximum value is 100. For more information visit EDA

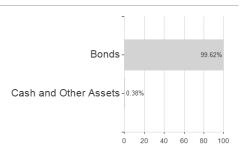





## ClassicBond A / AT0000497672 / 049767 / Sparkasse OÖ KAG

### Assessment Structure

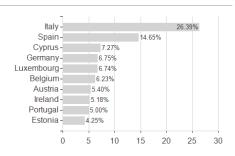
# Assets



## Largest positions



## Countries



## Issuer Duration Currencies

